# ALL INDIA INSTITUTE OF MEDICAL SCIENCES New Delhi

## **PROSPECTUS**





2015

## **MBBS** Course

Includes admission details for the MBBS Course of AIIMS, New Delhi and six other AIIMS at Bhopal, Patna, Jodhpur, Raipur, Rishikesh and Bhubaneswar



















All India Institute of Medical Sciences Ansari Nagar New Delhi 110029 Web site: www.aiims.edu





All India Institute of Medical Sciences Bhopal Saket Nagar Bhopal 462020 Madhya Pradesh Web site: www.aiimsbhopal.edu.in





All India Institute of Medical Sciences Bhubaneswar Sijua Ptarpada Bhubaneswar 751019 Odisha Web site: aiimsbhubaneswar.edu.in





All India Institute of Medical Sciences Jodhpur Basni Industrial Area 2 Jodhpur 342005 Rajasthan Web site: aiimsjodhpur.edu.in





All India Institute of Medical Sciences Patna Phulwarisharif Patna 801505 Bihar Web site: aiimspatna.org





All India Institute of Medical Sciences Raipur Tatibandh GE Road Raipur 492099 Chattisgarh Web site: aiimsraipur.edu.in





All India Institute of Medical Sciences Rishikesh Virbhadra Road Rishikesh 249201 Uttarakhand Web site: aiimsrishikesh.edu.in

| IMPORTANT DATES AT A GLANCE |   |   |  |  |  |  |  |
|-----------------------------|---|---|--|--|--|--|--|
| SI.<br>No.                  | Activity  | Scheduled Dates                                     |  |  |  |  |  |
|                             | APPLICATION AND REGISTRATION  |   |  |  |  |  |  |
| 1                           | Online Registration of Applications on AIIMS website<br>www.aiimsexams.org opens  | 17 <sup>th</sup> March, 2015                        |  |  |  |  |  |
| 2                           | Online Registration of Applications closes on   | 10 <sup>th</sup> April, 2015 at 5:00 PM             |  |  |  |  |  |
| 3                           | Status of Registration including rejection / deficiencies in application on AIIMS website   | 30 <sup>th</sup> April, 2015                        |  |  |  |  |  |
| 4                           | Last date for complying with deficiencies in application as indicated   | 08 <sup>st</sup> May, 2015                          |  |  |  |  |  |
| 5                           | Hosting / Uploading the Admit Cards on AIIMS website www.aiimsexams.org   | 16 <sup>th</sup> May 2015                           |  |  |  |  |  |
|                             | Computer Based Test (CBT) [Online] Entrance   | Examination   |  |  |  |  |  |
| 6                           | Date of Entrance Examination  | 01st June, 2015 (Monday)                            |  |  |  |  |  |
| 7                           | Expected date of declaration of Result  | 18 <sup>th</sup> June, 2015                         |  |  |  |  |  |
|                             | PROPOSED COUNSELING SCHEDULE TO BE HELD AT AIIMS, NEW DELHI   |   |  |  |  |  |  |
| 8                           | First Counseling  | 6 <sup>th</sup> to 9 <sup>th</sup> July, 2015       |  |  |  |  |  |
| 9                           | Second Counseling   | 10 <sup>th</sup> August, 2015                       |  |  |  |  |  |
| 10                          | Third Counseling  | 7 <sup>th</sup> September, 2015                     |  |  |  |  |  |
| 11                          | Open Counseling   | 23 <sup>rd</sup> September, 2015                    |  |  |  |  |  |
|                             | ADMISSION AT AIIMS, NEW DELH  | ı   |  |  |  |  |  |
| 12                          | Medical Examination of selected candidates  | 10 <sup>th</sup> & 11 <sup>th</sup> July, 2015      |  |  |  |  |  |
| 13                          | General Orientation of New Batch including visit to Ballabhgarh Community Development Block   | 13 <sup>th</sup> – 15 <sup>th</sup> July, 2015      |  |  |  |  |  |
| 14                          | Academic Programme [Classes begin]  | 16 <sup>th</sup> July -2 <sup>nd</sup> August, 2015 |  |  |  |  |  |
| 15                          | Orientation Programme by CREST  | 3 <sup>rd</sup> - 11 <sup>th</sup> August, 2015     |  |  |  |  |  |
| 16                          | Teacher Mentors Programme Interactive Session/Feed back session about orientation Programme   | 12 <sup>th</sup> to 13 <sup>th</sup> August, 2015   |  |  |  |  |  |
| 17                          | Resumption of Academic Programme  | 14 <sup>th</sup> August , 2015                      |  |  |  |  |  |
|                             | ADMISSION TO SIX OTHER AIIMS  |   |  |  |  |  |  |
| 18                          | Admission details will be available in the websites of the respective institutions Counters and officials from these institutions will be available at AIIMS, New Delhi during Counseling | Expected August, 2015                               |  |  |  |  |  |

#### **ANNOUNCEMENT OF RESULTS**

Results will be announced on the Notice Board of the Examination Section, AIIMS, New Delhi, on the website *aiimsexams.org* and also on the websites of six AIIMS. Results shall not be informed on phone or through individual communication

#### IMPORTANT INFORMATION

## All applicants are advised to visit <a href="https://www.aiimsexams.org">www.aiimsexams.org</a> regularly for latest updates / announcements / changes if any

#### **APPLICATION & REGISTRATION FEES**

| SI<br>No | Category   | Fees     | Transaction<br>Charges | TOTAL                                       |
|----------|--|----------|------------------------|---|
| 1        | General  | ₹1000.00 | As Applicable          | ₹1000.00 + Transaction Fees (as applicable) |
| 2        | Other Backward<br>Classes [OBC : Both<br>Creamy and Non-<br>creamy Layers] | ₹1000.00 | As Applicable          | ₹1000.00 + Transaction Fees (as applicable) |
| 3        | Scheduled Caste [SC]   | ₹800.00  | As Applicable          | ₹800.00 + Transaction Fees (as applicable)  |
| 4        | Scheduled Tribe [ST]   | ₹800.00  | As Applicable          | ₹800.00 + Transaction Fees (as applicable)  |
| 5        | ОРН  | EXEMPTED | Not Applicable         | NIL   |

Requisite fess may be paid through Credit Card / Debit Card / Challan Form payable at any branch of State Bank of India (SBI)

#### **APPLICATION & REGISTRATION**

- 1. All applicants are advised to read the Prospectus and Help Manual before starting online registration
- 2. While filling the online application, please ensure that no column is left blank.
- 3. Incomplete applications will be rejected
- 4. Applications not supported by payment shall be rejected
- 5. In the event of rejection of the application form, no intimation will be provided and no correspondence / request for re-consideration, will be entertained
- 6. Please save and download a print of the Registration Slip and retain the copy of Registration Slip till the completion of Admission Process

#### **EXAMINATION**

- The Entrance Examination for All India Institute of Medical Sciences, New Delhi and six other AlIMS for the session 2015 will be conducted through Computer Based Test (CBT) [Online] Examination ONLY.
- The Examination is proposed to be conducted in *two* shifts in different centres all over India on Monday, 01<sup>st</sup> June, 2015.
- Applicants are required to read the Prospectus carefully and fill the application correctly with regard to all entries including choice of city for appearing in the Entrance Examination
- Applicants may familiarize themselves with the method of Examination by taking the mock test available in the web site; <a href="https://www.aiimsexams.org">www.aiimsexams.org</a>
- Applicants are required to be prepared to appear in the Examination in either of the shifts and the Examination centre allotted to them

### **CONTENTS**

| SECTION        |  | PAGE NO. |
|----------------|--|----------|
| 1.0            | Introduction   | 1        |
| 2.0            | Aims & Objectives  | 1        |
| 3.0            | Duration of Course   | 2        |
| 4.0            | Number of seats and Reservation  | 2        |
| 4.1            | Criteria for Other Backward Classes (NCL)  | 3        |
| 4.2            | Criteria for Scheduled Caste/Scheduled Tribe (SC/ST)   | 3        |
| 4.3            | Criteria for Orthopaedic Physically Handicapped<br>Candidates  | 3        |
| 5.0            | Eligibility  | 3        |
| 6.0            | Procedure Registration   | 5        |
| 7.0            | Guidelines & Instructions for Application  | 6        |
| 8.0            | Competitive Entrance Examination   | 7        |
| 8.1            | Type of Paper  | 7        |
| 8.2            | Standard of Examination  | 7        |
| 8.3            | Language of Question Paper   | 7        |
| 8.4            | Examination Centres  | 7        |
| 8.5            | General Instructions regarding appearing in the Examination  | 10       |
| 8.6            | Scheme of Marking  | 11       |
| 8.7            | Minimum Cut-Off Scores   | 11       |
| 8.8            | Normalization Procedure  | 11       |
| 8.9            | Method of Resolving Ties   | 12       |
| 8.10           | Brief description of the step-by-step procedure for normalization and of merit / ranking in the AIIMS MBBS Entrance Examination 2015 | 12       |
| 9.0            | Counselling  | 17       |
| 9.1            | MeritList  | 17       |
| 9.2            | Counselling Overview   | 17       |
| 9.3            | Counseling Process   | 18       |
| 10.0           | Declaration of Results   | 20       |
| 11.0           | Antiragging Measures   | 20       |
| 11.1           | Supreme Court rules regarding Anti Ragging   | 20       |
| 11.2           | Anti Ragging Registration  | 20       |
| 12.0           | Admission to AIIMS, New Delhi  | 21       |
| 12.1           | Admission procedure & date of joining  | 21       |
| 12.2           | Fees & other Payments  | 22       |
| 12.3           | Semesters  | 22       |
| 12.4           | Attendance   | 22       |
| 12.5           | Examinations in first MBBS   | 22       |
| 12.6           | Attempts   | 22       |
| 12.7           | Weightage for internal marks   | 23       |
| 12.8           | Compulsory Rotatory Internship Training  | 23       |
| A1             | Appendix-1: (State Codes)  | 24       |
| A2             | Appendix-2: Help Manual Important Instructions for<br>Applicants Filling MBBS-2015 On-line Application<br>Form                       | 25-37    |
| A3             | Appendix-3: for uploading Images   | 38       |
| A3.1           | Instructions for uploading Photograph  | 38-41    |
| A 3.2<br>A 3.3 | Instructions for uploading Thumb Impression Instruction for uploading Signature  | 42<br>43 |
| A3.3           | Appendix-4: Procedure to be followed by candidates   | 44       |
| A5             | Appendix 5: Familiarization with Online Examination  | 45-59    |
|                | Performa for Other Backward Classes (OBC) Certificate  | 60       |
|                | Form of SC/ST Certificate  | 61       |
|                | Enquiries relating to Entrance Examination (FAQ)   |          |

#### 1.1 AIIMS, New Delhi

All India Institute of Medical Sciences was established by an Act of Parliament of 1956 as an autonomous institution of national importance and its objectives and functions were defined. By virtue of this Act, the Institute awards its own medical degrees, diplomas and other academic distinctions. The degrees and diplomas awarded by the Institute under the All India Institute of Medical Sciences Act are recognized medical qualifications for the purpose of the Indian Medical Council Act and notwithstanding anything contained in the Medical Council Act, are deemed to be included in the first schedule of that Act, entitling the holders to the same privileges as those attached to the equivalent awards from other universities of India.

The Institute (AIIMS, New Delhi) is a residential University in which the faculty members, staff and the students live on campus. There are 8 hostels for undergraduate students (6 for boys and 2 for girls) with a capacity to accommodate 850 students.

#### 1.2 Six other AIIMS

Under the Pradhan Mantri Swasthya Suraksha Yojana six new All India Institutes of Medical Sciences have been established similar to AIIMS, New Delhi. Government of India has decided that the Academic Session for the current year in six New AIIMS at Bhopal, Bhubaneswar, Jodhpur, Patna, Raipur and Rishikesh, will start in August 2015. The proposal is for an intake of 100 students for each of the institutions. As per the directives of the Ministry selection for admission should be done through the same Entrance Examination through which candidates are selected for AIIMS, New Delhi. The admission will be done on the basis of merit-cum-choice of the candidates.

2.0

#### **AIMS & OBJECTIVES**

#### 2.1 AIIMS, New Delhi

The prime focus of the Institute (AIIMS) is to develop patterns of teaching in undergraduate and postgraduate medical education in all the branches so as to demonstrate a high standard of medical education to all medical colleges and allied institutions in India. The other important objectives of the Institute is to bring together in one place educational facilities of the highest order for the training of personnel in all the important branches of health activities and to attain self-sufficiency in postgraduate medical education. The educational principles and practices being adopted are those which are the best suited to the needs of the country. Adaptation of education to meet the problems of community health is a major preoccupation. To this effect the AIIMS New, Delhi has been trying to initiate a model educational programme in the Ballabgarh Community Development Block in collaboration with the Haryana Government. The Institute has also been able to initiate model educational programme in Community Medicine at the urban field practice area in Malviya Nagar, New Delhi. Emphasis is laid on the active learning process and on the cultivation of scholarly habits and scientific methods.

The first batch of undergraduate medical students was admitted to the AIIMS, Delhi in the year 1956 and since then the Institute has been admitting 50 students every year (77 from 2008 session) to the M.B.B.S. Course. The number of students to this course is kept relatively small to ensure an adequate teacher student ratio. The undergraduate curriculum is constantly reviewed at the Faculty and Staff Council levels and the required changes in the curriculum are brought about in order to evolve a pattern which is the most suitable for the Indian needs and conditions.

The undergraduate medical students get sufficient impetus for higher studies as the Institute provides facilities for postgraduate degrees in almost all the branches of medical sciences. At present, the AIIMS, Delhi is awarding post-graduate degrees in about 55 different specialties /super specialties.

#### 2.2 Six Other AIIMS

Aims & objectives of the other six AIIMS Institutes are also of similar nature as mentioned above for AIIMS, New Delhi. In the six new AIIMS the admission will be for 100 seats in each Institution. The number and distribution of seats may vary depending upon the periodic directives / directions from Competent Authorities.

#### 3.0

#### **DURATION OF COURSE**

The Course of studies leading to the award of degree of Bachelor of Medicine and Bachelor of Surgery (M.B.B.S.) of the All India Institute of Medical Sciences shall last for a minimum of **five** and a half academic years including one year's compulsory internship.

#### 4.0

#### **NUMBER OF SEATS & RESERVATION**

#### A. AIIMS, New Delhi:

This year **72** (seventy two) seats for Indian Nationals are available for admission to MBBS course. Out of these, **11** (eleven) seats are reserved for the Scheduled Castes, **5** (five) seats are reserved for the Scheduled Tribes, **19** (nineteen) seats are reserved for Other Backward Classes and **37** (thirty seven) seats for General Category for Indian Nationals. A 3% reservation for Orthopaedic Physically Handicapped[OPH] shall be provided on horizontal basis, in the seats available. The number of seats for Foreign Nationals shall be announced only after appropriate communication is received by AIIMS, New Delhi from the Government of India. Please await subsequent announcement at the AIIMS website www.aiimsexams.org.

#### B. Six other AIIMS:

In the six new AIIMS (viz: Bhopal, Bhubaneswar, Jodhpur, Patna, Raipur and Rishikesh,) with intake of 100 students each, the reservation policy followed will be 7.5% ST, 15% SC and 27% OBC, for Indian Nationals. A 3% reservation for Orthopaedic Physically Handicapped shall be provided on horizontal basis, in the seats available.

| SI.No. | Location®of®AIIMS®        | UIRI        | OBC2 | SC   | ST2   | OPH?                    | Foreign* | <b>Total</b> 2 |
|--------|---------------------------|-------------|------|------|-------|-------------------------|----------|----------------|
| 1      | New Delhi 🏻               | 372         | 192  | 112  | 052   |                         | 0*?      | 72*?           |
| 2      | Bhopal <sup>®</sup>       | 502         | 272  | 152  | 082   |                         |          | 100?           |
| 3      | Patna <b>m</b>            | <b>50</b> 2 | 272  | 152  | 082   | ?                       |          | <b>100</b> 2   |
| 4      | Jodhpur2                  | <b>50</b> 2 | 272  | 152  | 082   | ?                       |          | <b>100</b> 2   |
| 5      | Rishikesh <sup>2</sup>    | <b>50</b> 2 | 272  | 152  | 082   | 3%2                     |          | 1002           |
| 6      | Raipur <sup>2</sup>       | 502         | 272  | 152  | 082   | Horizontal <sup>®</sup> |          | 1002           |
| 7      | Bhubaneshwar <sup>®</sup> | <b>50</b> 2 | 27?  | 152  | 082   |                         |          | 1002           |
|        | Totala                    | 2275        | 1015 | 1015 | E 2 5 |                         | Ο*       | 672a           |

<sup>\*</sup> The number of seats for Foreign Nationals are pending notification by the Government of India

#### Seat inter-convertibility:

If requisite number of suitable candidates is not available to fill the seats reserved for the Scheduled Castes, the same will be filled out of the candidates belonging to the Scheduled Tribes and vice versa. In case candidates do not qualify from the SC/ST categories, vacant seats will be filled by candidates from the general category. Similarly, in case the OBC seat remains vacant after calling all eligible OBC candidates then these seats shall be made available to the general category.

?

## 4.1 CRITERIA FOR OTHER BACKWARD CLASSES (NON-CREAMY LAYER) [OBC] (Common to AIIMS, New Delhi & Six other AIIMS):

Reservation for OBC (Non-Creamy Layer) shall be according to the rules of the Government of India. Applicants are required to ensure that he/she does **not** belong to the persons/sections (Creamy Layer) mentioned in Column 3 of the Schedule to the Government of India, Department of Personnel & Training O.M. No. 36012/22/93-Estt. (SCT) dated 08/09/93 which is modified vide OM No. 36033/3/2004 Estt. (Res.) dated 09/03/2004 or the latest notification of the Government of India (ie. Central list). A format is provided at the end of the Prospectus. Certificate to be produced during counseling should **NOT** be older than ONE Year.

## 4.2 CRITERIA FOR SCHEDULED CASTE / SCHEDULED TRIBE (SC /ST) (Common to AIIMS, New Delhi & Six other AIIMS):

Reservation for SC/ST candidates will be according to the rules of Government of India. Applicants will be required to produce the necessary certificate in the format provided. During counseling the certificate as prescribed in M.H.A., O.M., No. 42/21/49-N.G.S. dated the 28.1.1952, as revised in Dept. of Per-& A.R. letter No. 36012/6/76-Est. (S.CT), dated the 29.10.1977, to be produced by candidate belonging to a Scheduled Caste or a Scheduled Tribe in support of his/her claim.

## 4.3 CRITERIA FOR ORTHOPAEDIC PHYSICALLY HANDICAPPED (OPH) (Common to AIIMS, New Delhi & Six other AIIMS):

The candidate must possess a valid document certifying his/her physical disability conforming to judgment of Supreme Court of India i.e.

- (i) With the approval of the Ministry of Health & Family Welfare, Govt. of India vide letter no. 18018/2/2009-ME (P-1) dated 17.02.2009 it has been decided that while providing reservation in admission to medical course in the first instance candidates with disability of lower limbs between 50% to 70% shall be considered and in case candidates are not available of such candidates in that category then the candidates with disability of lower limbs between 40% to 50% will also be considered.
- (ii) The disability certificate should be certified by a duly constituted and authorized Medical Board of the State or Central Govt. Hospitals/Institutions.

5.0

#### **ELIGIBILITY**

#### A. INDIAN NATIONALS

| A. II | IDIAN NAMED NALS           |   |
|-------|----------------------------|---|
| 01    | AGE                        | <ul> <li>Should have attained or will attain the age of 17 (seventeen) years as on the 31st of December of the year of admission (2015)</li> <li>Candidates born on or after 2<sup>nd</sup> January, 1999 are NOT eligible to apply.</li> </ul>   |
| 02    | ESSENTIAL<br>QUALIFICATION | <ul> <li>Should have passed the 12<sup>th</sup>Class under the 10+2 Scheme/ Senior School Certificate Examination (CBSE) or Intermediate Science (I.Sc.) or an equivalent Examination of a recognized University/ Board of any Indian State with ENGLISH, PHYSICS, CHEMISTRY and BIOLOGY as subject.</li> <li>Candidates who have appeared or are appearing at the qualifying Examination with English, Physics, Chemistry and Biology as main subject and expect to pass the Examination with required percentage of marks (as indicated in SI No. 03 below) are also eligible to apply and appear in the Competitive Entrance Examination. However, their candidature will be considered only if they provide documentary evidence of having passed the qualifying Examination with the required subjects and percentage of marks.</li> <li>If the Institute has to consider an Examination of an Indian University or of a foreign/university to be equivalent to the 12<sup>th</sup> class under 10+2 scheme/Intermediate Science Examination, the candidates shall have to produce a certificate from the concerned Indian University/Association of the Indian Universities to the effect that the examination passed by him/her is considered by them to be equivalent to the 12<sup>th</sup> class under 10+2 scheme/Intermediate.</li> </ul> |
| 03    | MINIMUM<br>MARKS           | <ul> <li>The minimum aggregate of the marks in ENGLISH, PHYSICS, CHEMISTRY and BIOLOGY obtained in the qualifying examination (as in the Essential Qualification at SI. No. 2 of this table) required for appearing in this examination are:</li> <li>General and OBC candidates: 60% SC/ST/OPH Candidates: 50%</li> </ul>  |

**B. OVERSEAS CITIZEN OF INDIA (OCI) (Common to AIIMS New Delhi & Six other AIIMS): Overseas Citizen of India (**OCI) registered under Section 7A of Citizenship Act 1955 are also eligible to appear in this test and all terms and conditions applicable for Indian Nationals given in this Prospectus will be applicable to them. The candidate will submit proof of Registration as OCI under Section 7A of Citizenship Act 1955 to be eligible to appear for this test.

#### C. FOREIGN NATIONALS (Applicable to AIIMS, New Delhi only):

Foreign candidates nominated by the Government of India are required to have obtained a minimum of 50% marks in aggregate in the subjects of ENGLISH, PHYSICS, CHEMISTRY and BIOLOGY in their Intermediate Science or an equivalent examination to be eligible for admission to the M.B.B.S. Course.

Foreign candidates are NOT required to appear at the Competitive Entrance Examination.



#### A. Indian Nationals (Common to AIIMS, New Delhi & Six other AIIMS):

- 1. A candidate seeking admission to the Entrance Examination is required to apply online for Registration in the prescribed form available at <a href="https://www.aiimsexams.org">www.aiimsexams.org</a>.
- **2. FEES:** The fee for Online Registration includes the fee for Entrance Examination is **non-refundable** and no correspondence in this regard will be entertained.
- **3. PROSPECTUS:** The candidate is required to go through the Prospectus carefully and acquaint himself/herself with all requirements with regard to filling of the online application form.
- **4. ONLINE REGISTRATION FORM:** A candidate seeking admission to the Entrance Examination is required to fill up the Registration Form available online with the Prospectus on **www.aiimsexams.org**.
- 5. It will be the responsibility of the candidate to ensure that correct address in the Application Form is filled. The Institute will not be responsible for any loss in transit or for incorrect address given by the applicant in the Application Form.
- 6. STATUS OF APPLICATION: The status of application will be displayed in the AIIMS website www.aiimsexams.org. In those instances where deficiencies / requirements that are lacking and are indicated, these will have to be complied with within the period stipulated. Failure to do so will result in rejection of application and no further correspondence will be entertained.
- 7. STATUS OF ADMIT CARD: The Admit Card will be available on AIIMS website <a href="www.aiimsexams.org">www.aiimsexams.org</a> after 16th May, 2015. In case the status of a candidate's Admit Card is not available on website, he/she should immediately write to the Assistant Controller of Exams, AIIMS, New Delhi -110608 along with full particulars of the Registration Form or through the email: exams.ac@qmail.com


Please refer to the IMPORTANT DATES AT A GLANCE page at the beginning of the Prospectus for tentative dates.

#### B. Foreign Nationals (Applicable to AIIMS, New Delhi only):

Foreign nationals are not required to fill up the Online Registration form of the All India Institute of Medical Sciences. Foreign nationals who wish to apply for admission to MBBS Course against any seat that are subject to announcement / notification by the Govt. of India for the year 2015 should contact the Indian Mission/Post abroad in their Country.

The All India Institute of Medical Sciences, New Delhi and the Ministry of Health and Family Welfare, Government of India will neither entertain requests for supply of application forms for admission nor receive applications directly for nominations of foreign candidates.

Candidates are therefore requested not to contact AIIMS, New Delhi in this regard.



#### **GUIDELINES & INSTRUCTIONS FOR APPLICATION**

- 1. Incomplete Registration Form will be summarily rejected and no correspondence will be entertained in this regard.
- 2. Do not submit any document, original or photocopy, with the application. The Institute does not take any responsibility for returning of these documents.
- 3. Admission of candidates to Entrance Examination is provisional, subject to they being eligible for admission to MBBS course.
- 4. If ineligibility of a candidate is detected at any stage before or after examination/ declaration of result, his/her candidature/admission will be cancelled without any notice.
- 5. The centre chosen for the Entrance Examination by a candidate is only his/her option. Actual centre will be allotted by AIIMS and will be final. No correspondence in this regard will be entertained. The centre once allotted will not be changed under any circumstances.
- 6. Any document/certificate submitted separately at later stage should bear the following title: "Registration Form No...... for M.B.B.S. Entrance Examination, 2015".
- 7. In case any candidate is found to have furnished false information or certificate etc. or is found to have withheld or concealed any material information in his/her application, he/she will be debarred from admission.
- 8. Please see the help manual in the AIIMS website <u>www.aiimsexams.org</u> as well as the instructions provided at the end of the Prospectus for proper filling of application form.

#### **IMPORTANT**

- After selecting the online registration, fill the details asked for, step by step and follow the Instructions scrupulously.
- It will be the responsibility of the candidates to ensure that correct details including address
  is filled in the Application Form. The Institute will not be responsible for any loss in transit or
  for incorrect address given by the applicant in the Application Form.
- · Please make the payment as directed to avoid rejection on account of non-payment
- No candidate should register more than one application.
- For details please see the help manual available on website.



#### COMPETETIVE ENTRANCE EXAMINATION

As per the initiative taken by Director, AIIMS, New Delhi, it has been decided to conduct the competitive Entrance Examination of MBBS-2015 through a **Computer Based Test (CBT) [Online]** only in 2015.

- The examination shall be held on Monday, 01 June 2015.
- The duration of the examination shall be 3½ hours (three hours and thirty minutes).
- The Online (CBT) Entrance Examination will be conducted in two shifts:

Morning Shift / First shift: 09:00 AM to 12:30 PM Afternoon Shift / Second shift: 03:00 PM to 06:30 PM

• The examination centres are tentatively proposed in 154 cities all over India.

Therefore all candidates will be required to appear at CBT Online Entrance Examination, which will be conducted by the AIIMS, New Delhi on Monday, the 1<sup>st</sup>June, 2015 in either of two shifts (9:00 AM to 12:30 PM & 3:00 PM to 6:30 PM) as allotted. The venue, time and shift of the examination will be communicated to the candidates in the Admit Card.

No candidate will be permitted to appear in the examination unless he/she holds a valid "Admit Card" issued by the Institute and a proof of their identification.

#### 8.1 TYPE OF PAPER

The Competitive Entrance Examination will have one paper consisting of 200 Objective Type (Multiple Choice and Reason-Assertion type) questions from Physics, Chemistry, Biology and General Knowledge. The distribution of questions is:

| Subject                    | Number of Questions |
|----------------------------|---------------------|
| Physics                    | 60                  |
| Chemistry                  | 60                  |
| Biology (Botany & Zoology) | 60                  |
| General Knowledge          | 20                  |

#### 8.2 STANDARD OF EXAMINATION

The general standard of the Competitive Entrance Examination will be that of 12th class under the 10+2 Scheme/Intermediate Science. No syllabus has been prescribed by the Institute for the examination.

#### 8.3 LANGUAGE OF QUESTION PAPER

Automated Question paper will be provided either in **English or in Hindi** according to the choice of candidates. Applicants must choose / indicate in the application form whether he/she prefers to have the question paper in English or Hindi. This choice cannot be changed later at any stage.

#### 8.4 EXAMINATION CENTRES

The examination may be held tentatively at 154 cities listed below. Applicants are required to indicate their 1<sup>st</sup>, 2<sup>nd</sup> & 3<sup>rd</sup> choice of city with due care and thought. **The Examination Centre shall be allotted by AIIMS.** 

It may be noted that although AIIMS will make all efforts to ensure that the candidate is allotted a centre in the cities chosen by the applicant, due to circumstances such as lack of sufficient number of candidates, logistic, administrative and other reasons, an Examination Centre in another city may be allotted finally. Applicants are therefore required to be prepared to appear for the examination in the Examination Centre allotted to them.

The decision of AIIMS regarding allotment of centres shall be final. No further correspondence or request shall be entertained in such cases. A tentative list of cities where the Examination Centres are located are provided in the accompanying table. In addition, candidates are not permitted to change the shift allotted to them.

| ,             |  |                 |
|---------------|--|-----------------|
| State         | City   | Code            |
|               | Dibrugarh  | E1- <b>AS01</b> |
| Assam         | Guwahati   | E1- <b>AS02</b> |
|               | Silchar  | E1- <b>AS03</b> |
|               | Tejpur   | E1- <b>AS04</b> |
|               | Aurangabad (Bihar)   | E1- <b>BR01</b> |
|               | Gaya   | E1- <b>BR02</b> |
| Bihar         | Muzaffarpur  | E1- <b>BR03</b> |
|               | Patna  | E1- <b>BR04</b> |
|               | Purnea   | E1- <b>BR05</b> |
| Jharkhand     | Jamshedpur   | E1- <b>JH01</b> |
| Jilai Kilaliu | Ranchi   | E1- <b>JH02</b> |
|               | Balasore   | E1- <b>OD01</b> |
|               | Baripada   | E1- <b>OD02</b> |
|               | Berhampur  | E1- <b>OD03</b> |
| Odisha        | Bhubaneswar  | E2- <b>OD04</b> |
|               | Cuttack  | E2- <b>OD05</b> |
|               | Rourkela   | E2- <b>OD06</b> |
|               | Sambalpur  | E2- <b>OD07</b> |
| Tripura       | Agartala   | E2- <b>TR01</b> |
|               | Bishnupur  | E2- <b>WB01</b> |
|               | Durgapur   | E2- <b>WB02</b> |
| West          | Howrah   | E2- <b>WB03</b> |
| Bengal        | Kolkata/24   | E2- <b>WB04</b> |
|               | Paraganas/Hooghly  | L2-VVD04        |
|               | Siliguri   | E2-WB05         |
| Delhi-NCR     | Delhi NCR<br>(Includes<br>Delhi,Faridabad,<br>Greater Noida,<br>Noida,Gurgaon) | N1- <b>DL00</b> |
|               | Ambala   | N1- <b>HR01</b> |
|               | Bahadurgarh  | N1- <b>HR02</b> |
|               | Hisar  | N1- <b>HR03</b> |
|               | Karnal   | N1- <b>HR04</b> |
| Haryana       | Kurukshetra  | N1- <b>HR05</b> |
|               | Palwal   | N1- <b>HR06</b> |
|               | Panipat  | N1- <b>HR07</b> |
|               | Sonipat  | N1- <b>HR08</b> |
|               | Yamuna Nagar   | N1- <b>HR09</b> |
|               |  |                 |

| Himachal Pradesh   Shimla   N1-HP01   | State              | City          | Code            |
|---|--------------------|---------------|-----------------|
| Pradesh         Sirmaur         N1-HP02           Solan         N1-HP03           Amritsar         N1-PB01           Jalandhar         N1-PB02           Mohali/Ropar/<br>Fatehgarh Sahib         N1-PB03           Patiala         N1-PB04           Sangrur         N1-PB05           Ajmer         N1-RJ01           Alwar         N1-RJ02           Bikaner         N1-RJ03           Jaipur         N1-RJ04           Jodhpur         N1-RJ05           Kota         N1-RJ06           Sikar         N1-RJ07           Udaipur         N1-RJ08           Dehradun         N2-UL01           Haldwani         N2-UL02           Nainital         N2-UL03           Roorkee         N2-UL03           Roorkee         N2-UL04           Meerut         N1-UP01           Agra         N2-UP03           Allahabad         N2-UP03           Allahabad         N2-UP04           Bareilly         N2-UP05           Bareilly         N2-UP06           Bijnor         N2-UP08           Gorakhpur         N2-UP09           Hansi         N2-UP10   |                    | Shimla        | N1- <b>HP01</b> |
| Name  |                    | Sirmaur       | N1- <b>HP02</b> |
| Punjab    Jalandhar   N1-PB02   | Prauesii           | Solan         | N1- <b>HP03</b> |
| Punjab         Mohali/Ropar/<br>Fatehgarh Sahib         N1-PB03           Patiala         N1-PB04           Sangrur         N1-PB05           Ajmer         N1-RJ01           Alwar         N1-RJ02           Bikaner         N1-RJ03           Jaipur         N1-RJ04           Jodhpur         N1-RJ05           Kota         N1-RJ06           Sikar         N1-RJ07           Udaipur         N1-RJ08           Dehradun         N2-UL01           Haldwani         N2-UL02           Nainital         N2-UL03           Roorkee         N2-UL04           Meerut         N1-UP01           Agra         N2-UP02           Aligarh         N2-UP03           Allahabad         N2-UP03           Allahabad         N2-UP04           Barabanki         N2-UP05           Bareilly         N2-UP06           Bijnor         N2-UP08           Gorakhpur         N2-UP09           Jhansi         N2-UP10           Kanpur         N2-UP11           Lucknow         N2-UP12           Mathura         N2-UP13           Moradabad         N2-UP15  |                    | Amritsar      | N1- <b>PB01</b> |
| Patiala   |                    | Jalandhar     | N1- <b>PB02</b> |
| Sangrur   | Punjab             | •             | N1- <b>PB03</b> |
| Ajmer   |                    | Patiala       | N1- <b>PB04</b> |
| Rajasthan  Rodhpur  Rota  Rota |                    | Sangrur       | N1- <b>PB05</b> |
| Rajasthan  Rajasthan  Rajasthan  Rajasthan  Rajasthan  Rajasthan  Rajasthan  Rajasthan  Rajasthan  Rodhpur  Rota  Rota  Rota  Rota  Roorkee  Roy-UL01  Roorkee  Roy-UL04  Meerut  Roy-UP01  Agra  Allahabad  Roy-UP03  Allahabad  Roy-UP04  Barabanki  Roy-UP05  Bareilly  Roy-UP05  Bareilly  Roy-UP06  Bijnor  Roy-UP07  Faizabad  Roy-UP08  Gorakhpur  Roy-UP09  Jhansi  Roy-UP09  Jhansi  Roy-UP10  Kanpur  Roy-UP11  Lucknow  Roy-UP12  Mathura  Roy-UP13  Moradabad  Noy-UP14  Muzaffarnagar  Noy-UP15  Najibabad  Noy-UP16  Sitapur  Noy-UP17  Unnao  Noy-UP18   |                    | Ajmer         | N1- <b>RJ01</b> |
| Jaipur  |                    | Alwar         | N1- <b>RJ02</b> |
| Dodhpur   |                    | Bikaner       | N1- <b>RJ03</b> |
| Sikar   N1-RJ05   | Paiaethan          | Jaipur        | N1- <b>RJ04</b> |
| Sikar N1-RJ07 Udaipur N1-RJ08  Dehradun N2-UL01 Haldwani N2-UL02 Nainital N2-UL03 Roorkee N2-UL04  Meerut N1-UP01 Agra N2-UP02 Aligarh N2-UP03 Allahabad N2-UP04 Barabanki N2-UP05 Bareilly N2-UP06 Bijnor N2-UP07 Faizabad N2-UP08 Gorakhpur N2-UP09 Uttar Pradesh  Uttar Pradesh  Meerut N1-UP01 Agra N2-UP03 Allahabad N2-UP04 Barabanki N2-UP05 Bareilly N2-UP05 Bareilly N2-UP07 Faizabad N2-UP08 Gorakhpur N2-UP09 Jhansi N2-UP10 Kanpur N2-UP11 Lucknow N2-UP12 Mathura N2-UP13 Moradabad N2-UP14 Muzaffarnagar N2-UP15 Najibabad N2-UP16 Sitapur N2-UP17 Unnao N2-UP18  | Najasulali         | Jodhpur       | N1- <b>RJ05</b> |
| Udaipur   |                    | Kota          | N1- <b>RJ06</b> |
| Uttarakhand  Dehradun Haldwani N2-UL02 Nainital Roorkee N2-UL04 Meerut N1-UP01 Agra Aligarh N2-UP03 Allahabad N2-UP04 Barabanki N2-UP05 Bareilly N2-UP06 Bijnor N2-UP07 Faizabad N2-UP08 Gorakhpur N2-UP08 Gorakhpur N2-UP09 Jhansi N2-UP10 Kanpur Lucknow N2-UP11 Lucknow N2-UP12 Mathura N2-UP13 Moradabad N2-UP14 Muzaffarnagar N2-UP15 Najibabad N2-UP16 Sitapur N2-UP17 Unnao N2-UP18  |                    | Sikar         | N1- <b>RJ07</b> |
| Haldwani   N2-UL02  |                    | Udaipur       | N1- <b>RJ08</b> |
| Uttarakhand         Nainital         N2-UL03           Roorkee         N2-UL04           Meerut         N1-UP01           Agra         N2-UP02           Aligarh         N2-UP03           Allahabad         N2-UP04           Barabanki         N2-UP05           Bareilly         N2-UP06           Bijnor         N2-UP07           Faizabad         N2-UP08           Gorakhpur         N2-UP09           Jhansi         N2-UP10           Kanpur         N2-UP11           Lucknow         N2-UP12           Mathura         N2-UP13           Moradabad         N2-UP15           Najibabad         N2-UP16           Sitapur         N2-UP17           Unnao         N2-UP18   |                    | Dehradun      | N2 <b>-UL01</b> |
| Nainital Roorkee N2-UL04  Meerut N1-UP01 Agra Aligarh N2-UP03 Allahabad N2-UP04 Barabanki N2-UP05 Bareilly N2-UP06 Bijnor Roorkee N2-UP07 Faizabad N2-UP07 Faizabad N2-UP08 Gorakhpur N2-UP09 Jhansi N2-UP10 Kanpur N2-UP11 Lucknow N2-UP12 Mathura N2-UP13 Moradabad N2-UP14 Muzaffarnagar N2-UP15 Najibabad N2-UP16 Sitapur Unnao N2-UP18   | l late up labour d | Haldwani      | N2- <b>UL02</b> |
| Meerut  | Uttaraknand        | Nainital      | N2- <b>UL03</b> |
| Agra N2-UP02 Aligarh N2-UP03 Allahabad N2-UP04 Barabanki N2-UP05 Bareilly N2-UP06 Bijnor N2-UP07 Faizabad N2-UP08 Gorakhpur N2-UP09 Jhansi N2-UP10 Kanpur N2-UP11 Lucknow N2-UP12 Mathura N2-UP13 Moradabad N2-UP14 Muzaffarnagar N2-UP15 Najibabad N2-UP16 Sitapur N2-UP17 Unnao N2-UP18   |                    | Roorkee       | N2- <b>UL04</b> |
| Aligarh N2-UP03 Allahabad N2-UP04 Barabanki N2-UP05 Bareilly N2-UP06 Bijnor N2-UP07 Faizabad N2-UP08 Gorakhpur N2-UP09 Jhansi N2-UP10 Kanpur N2-UP11 Lucknow N2-UP12 Mathura N2-UP13 Moradabad N2-UP14 Muzaffarnagar N2-UP15 Najibabad N2-UP16 Sitapur N2-UP17 Unnao N2-UP18  |                    | Meerut        | N1- <b>UP01</b> |
| Allahabad N2-UP04 Barabanki N2-UP05 Bareilly N2-UP06 Bijnor N2-UP07 Faizabad N2-UP08 Gorakhpur N2-UP09 Jhansi N2-UP10 Kanpur N2-UP11 Lucknow N2-UP12 Mathura N2-UP13 Moradabad N2-UP14 Muzaffarnagar N2-UP15 Najibabad N2-UP16 Sitapur N2-UP17 Unnao N2-UP18  |                    | Agra          | N2- <b>UP02</b> |
| Barabanki N2-UP05 Bareilly N2-UP06 Bijnor N2-UP07 Faizabad N2-UP08 Gorakhpur N2-UP09 Jhansi N2-UP10 Kanpur N2-UP11 Lucknow N2-UP12 Mathura N2-UP13 Moradabad N2-UP14 Muzaffarnagar N2-UP15 Najibabad N2-UP16 Sitapur N2-UP17 Unnao N2-UP18  |                    | Aligarh       | N2- <b>UP03</b> |
| Uttar Pradesh  Bareilly  Bijnor  N2-UP07  Faizabad  N2-UP08  Gorakhpur  N2-UP09  Jhansi  N2-UP10  Kanpur  N2-UP11  Lucknow  N2-UP12  Mathura  N2-UP13  Moradabad  N2-UP14  Muzaffarnagar  N2-UP15  Najibabad  N2-UP16  Sitapur  N2-UP17  Unnao  N2-UP18   |                    | Allahabad     | N2- <b>UP04</b> |
| Uttar Pradesh  Uttar Pradesh  Bijnor  Faizabad  M2-UP08  Gorakhpur  N2-UP09  Jhansi  Kanpur  N2-UP10  Kanpur  N2-UP11  Lucknow  M2-UP12  Mathura  Moradabad  M2-UP13  Moradabad  M2-UP14  Muzaffarnagar  N2-UP15  Najibabad  N2-UP16  Sitapur  N2-UP17  Unnao  N2-UP18  |                    | Barabanki     | N2- <b>UP05</b> |
| Uttar Pradesh  Faizabad  Gorakhpur  N2-UP09  Jhansi  Kanpur  N2-UP10  Kanpur  N2-UP11  Lucknow  N2-UP12  Mathura  Moradabad  N2-UP13  Moradabad  N2-UP14  Muzaffarnagar  N2-UP15  Najibabad  N2-UP16  Sitapur  N2-UP17  Unnao  N2-UP18  |                    | Bareilly      | N2- <b>UP06</b> |
| Uttar Pradesh  Gorakhpur  N2-UP09  Jhansi  Kanpur  N2-UP11  Lucknow  N2-UP12  Mathura  N2-UP13  Moradabad  N2-UP14  Muzaffarnagar  N2-UP15  Najibabad  N2-UP16  Sitapur  N2-UP17  Unnao  N2-UP18  |                    | Bijnor        | N2- <b>UP07</b> |
| Uttar           Pradesh         Jhansi         N2-UP10           Kanpur         N2-UP11           Lucknow         N2-UP12           Mathura         N2-UP13           Moradabad         N2-UP14           Muzaffarnagar         N2-UP15           Najibabad         N2-UP16           Sitapur         N2-UP17           Unnao         N2-UP18   |                    | Faizabad      | N2- <b>UP08</b> |
| Kanpur         N2-UP10           Lucknow         N2-UP12           Mathura         N2-UP13           Moradabad         N2-UP14           Muzaffarnagar         N2-UP15           Najibabad         N2-UP16           Sitapur         N2-UP17           Unnao         N2-UP18  |                    | Gorakhpur     | N2- <b>UP09</b> |
| Kanpur N2-UP11 Lucknow N2-UP12 Mathura N2-UP13 Moradabad N2-UP14 Muzaffarnagar N2-UP15 Najibabad N2-UP16 Sitapur N2-UP17 Unnao N2-UP18  |                    | Jhansi        | N2- <b>UP10</b> |
| Mathura N2-UP13  Moradabad N2-UP14  Muzaffarnagar N2-UP15  Najibabad N2-UP16  Sitapur N2-UP17  Unnao N2-UP18  | i iaucsii          | Kanpur        | N2- <b>UP11</b> |
| Moradabad N2-UP14 Muzaffarnagar N2-UP15 Najibabad N2-UP16 Sitapur N2-UP17 Unnao N2-UP18   |                    | Lucknow       | N2- <b>UP12</b> |
| Muzaffarnagar N2-UP15 Najibabad N2-UP16 Sitapur N2-UP17 Unnao N2-UP18   |                    | Mathura       | N2- <b>UP13</b> |
| Najibabad N2-UP16 Sitapur N2-UP17 Unnao N2-UP18   |                    | Moradabad     | N2- <b>UP14</b> |
| Sitapur N2-UP17<br>Unnao N2-UP18  |                    | Muzaffarnagar | N2- <b>UP15</b> |
| Unnao N2-UP18   |                    | Najibabad     | N2- <b>UP16</b> |
|   |                    | Sitapur       | N2- <b>UP17</b> |
| Varanasi N2-UP19  |                    | Unnao         | N2- <b>UP18</b> |
|   |                    | Varanasi      | N2- <b>UP19</b> |

| State      | City                           | Code            |
|------------|--------------------------------|-----------------|
|            | Chittoor                       | S1- <b>AP01</b> |
|            | Gudur                          | S1- <b>AP02</b> |
|            | Guntur                         | S1- <b>AP03</b> |
|            | Kakinada                       | S1- <b>AP04</b> |
|            | Kurnool                        | S1- <b>AP05</b> |
|            | Nellore                        | S1- <b>AP06</b> |
| Andhra     | Ongole                         | S1- <b>AP07</b> |
| Pradesh    | Rajahmundry                    | S1- <b>AP08</b> |
|            | Srikakulam                     | S1- <b>AP09</b> |
|            | Surampalem                     | S1- <b>AP10</b> |
|            | Tirupati                       | S1- <b>AP11</b> |
|            | Vijayawada                     | S1- <b>AP12</b> |
|            | Visakhapatnam                  | S1- <b>AP13</b> |
|            | Vizianagaram                   | S1- <b>AP14</b> |
|            | Bagalkot                       | S1- <b>KA01</b> |
|            | Belgaum                        | S1- <b>KA02</b> |
|            | Bengaluru                      | S1- <b>KA03</b> |
| Karnataka  | Chikballapur                   | S1- <b>KA04</b> |
|            | Mangalore                      | S1- <b>KA05</b> |
|            | Mysore                         | S1- <b>KA06</b> |
|            | Tumkur                         | S1- <b>KA07</b> |
|            | Hyderabad/<br>Rangareddy/Medak | S1- <b>TS01</b> |
| Telangana  | Karimnagar                     | S1- <b>TS02</b> |
|            | Khammam                        | S1- <b>TS03</b> |
|            | Secundrabad                    | S1- <b>TS04</b> |
|            | Warangal                       | S1- <b>TS05</b> |
|            | Alappuzha                      | S2- <b>KL01</b> |
|            | Ernakulam                      | S2- <b>KL02</b> |
|            | Kannur                         | S2- <b>KL03</b> |
|            | Kollam                         | S2- <b>KL04</b> |
| Kerala     | Kottayam                       | S2- <b>KL05</b> |
|            | Palakkad                       | S2- <b>KL06</b> |
|            | Thiruvananthapuram             | S2- <b>KL07</b> |
|            | Thrissur                       | S2- <b>KL08</b> |
| Puducherry | Puducherry                     | S2- <b>PY01</b> |

| State        | City            | Code            |
|--------------|-----------------|-----------------|
|              | Chennai         | S2- <b>TN01</b> |
|              | Coimbatore      | S2- <b>TN02</b> |
|              | Cuddalore       | S2- <b>TN03</b> |
|              | Dindigul        | S2- <b>TN04</b> |
|              | Erode           | S2- <b>TN05</b> |
|              | Kanyakumari     | S2- <b>TN06</b> |
|              | Karur           | S2- <b>TN07</b> |
|              | Krishnagiri     | S2- <b>TN08</b> |
| <b>*</b>     | Madurai         | S2- <b>TN09</b> |
| Tamilnadu    | Namakkal        | S2- <b>TN10</b> |
|              | Parambalur      | S2- <b>TN11</b> |
|              | Salem           | S2- <b>TN12</b> |
|              | Thanjavur       | S2- <b>TN13</b> |
|              | Thoothukudi     | S2- <b>TN14</b> |
|              | Tiruchirappalli | S2- <b>TN15</b> |
|              | Tirunelveli     | S2- <b>TN16</b> |
|              | Tirupur         | S2- <b>TN17</b> |
|              | Virudhunagar    | S2- <b>TN18</b> |
|              | Ahmedabad/      | VA/4 C104       |
|              | Gandhinagar     | W1- <b>GJ01</b> |
|              | Anand           | W1-GJ02         |
|              | Himmatnagar     | W1-GJ03         |
| Gujarat      | Mehsana         | W1-GJ04         |
| ·            | Rajkot          | W1-GJ05         |
|              | Surat           | W1-GJ06         |
|              | Surat(Bardoli)  | W1- <b>GJ07</b> |
|              | Varodara        | W1-GJ08         |
|              | Amravati        | W1- <b>MH01</b> |
|              | Aurangabad      | W1- <b>MH02</b> |
|              | Dhule           | W1- <b>MH03</b> |
|              | Jalgaon         | W1- <b>MH04</b> |
|              | Kolhapur        | W1- <b>MH05</b> |
| Maharashtra  | Latur           | W1- <b>MH06</b> |
| Manarasnura  | Mumbai/Thane/   | W1- <b>MH07</b> |
|              | Navi Mumbai     | VV T-IVIHU/     |
|              | Nagpur          | W1- <b>MH08</b> |
|              | Nanded          | W1- <b>MH09</b> |
|              | Pune            | W1- <b>MH10</b> |
|              | Ratnagiri       | W1- <b>MH11</b> |
| Chhatticgarh | Bhilai/Durg     | W2- <b>CG01</b> |
| Chhattisgarh | Raipur          | W2- <b>CG02</b> |
|              | Bhopal          | W2- <b>MP01</b> |
|              | Gwalior         | W2- <b>MP02</b> |
| Madhya       | Indore          | W2- <b>MP03</b> |
| Pradesh      | Jabalpur        | W2- <b>MP04</b> |
| Fraucsii     | Sagar           | W2- <b>MP05</b> |
|              | Satna           | W2- <b>MP06</b> |
|              | Ujjain          | W2- <b>MP07</b> |

#### 8.5 GENERAL INSTRUCTIONS REGARDING APPEARING IN THE EXAMINATION

- Downloadable Admit Cards of all candidates eligible to appear in the examination will be hoisted on website www.aiimsexams.org as per the schedule mentioned under 'IMPORTANT DATES AT A GLANCE'. Candidates are advised to download their Admit Card from above website. It may please be noted that the Admit Cards will not be sent by Post.
- 2. The Reporting Time for 1st shift is 7:00 AM and for 2nd shift is 01:00 PM.
- 3. No candidate will be allowed entry in the examination centre after 8:45 AM in 1st shift and 2:45 PM in 2nd shift.
- 4. CANDIDATES ARE ADVISED TO REACH THE EAXMINATION CENTRE IN TIME AND NOT WAIT TILL THE LAST MINUTE. THERE ARE SEVERAL MANDATORY PRE-EXAMINATION ACTIVITIES SUCH AS BIOMETRIC CAPTURE, ETC. THAT REQUIRE TIME. TO AVOID DELAY IN STARTING THEIR EXAMINATION, CANDIDATES ARE REQUIRED IN THEIR OWN INEREST TO ENSURE THAT THEY ENTER THE EXAMINATION CENTRE AT LEAST 30 MINUTES BEFORE THE SCHEDULED START OF THE EXAMINATION.
- 5. No candidate will be allowed to leave the examination hall before the end of 3½ hours.
- 6. No candidate will be allowed to enter the Examination Hall without a valid **Admit Card** and **ID proof** and **one photograph**.
- 7. Candidates should NOT bring pen/pencil to the Examination Hall. Pen/pencil will be provided by AIIMS at the examination centre for completing examination formalities and rough work (if any) on the back side of Admit Card.
- 8. Candidates should not bring wrist watches, cell phone, pager, calculator or any kind of electronic gadgets etc. to the examination hall; these are strictly prohibited. ANY ELECTRONIC ITEM FOUND WITH THE CANDIDATE DURING EXAMINATION, EVEN IF SWITCHED OFF, WILL BE CONSIDERED AS AN ATTEMPT TO USE UNFAIR MEANS AND APPRORIATE ACTION WILL BE TAKEN.
- 9. No candidate should carry any text material, printed or written, bits of papers or any other material except the Admit Card inside the examination hall.
- 10. If a candidate is found to be copying/conversing with other candidates he/she will be disqualified from taking that examination and the next one or two such examinations according to the nature of offence.
- 11. Candidates must not obtain or give or attempt to obtain or give irregular assistance of any kind during the examination. This will entail expulsion and cancellation of candidature for the examination.
- 12. Any attempt to note down questions during the examination will be viewed very seriously, and invite criminal proceedings.
- 13. Candidates must leave examination hall only after handing over copy of Admit Card to the Invigilator.
- 14. Change, if any, in the address should be promptly reported to the Institute. The candidates must also ensure that any communication sent at the earlier address is re-directed to him/her.
- 15. Any dispute with regard to any matter referred to herein will be subject to the jurisdiction of Delhi Courts alone.

#### **IMPORTANT**

- · Download the Admit Card from www.aiimsexams.org.
- Familiarize yourself with directions to reach the centre in advance.
- · Reach the Examination Centre well in time.
- Enter the Examination Centre early and DO NOT wait till the last minute.
- You are allowed to carry only the Admit Card, One Photograph and Identity Proof (Aadhar Card/Votter ID/Passport/School ID/12<sup>th</sup> class Board Admit Card with photograph) only.
- Do not copy anything including questions, during examination.

#### 8.6 **SCHEME OF MARKING**

- Each correct response will get a score of 1 mark.
- Each incorrect response will get a score of  $\frac{1}{3}$  (minus-one-third).
- No credit will be given for the questions not answered or marked for review (Please see Annexure-5 on Online Examination)

|         | <b>(X)</b> |               |                 |
|---------|------------|---------------|-----------------|
| CORRECT | WRONG      | FOR<br>REVIEW | NOT<br>ANSWERED |
| +1      | - 1/3      | 0             | 0               |

The score such obtained will be the Raw Score that will be used to determine Percentage score and percentile [for the purpose of Eligibility using Cut-Offs] and Normalization [for the purpose of determining Merit / Ranking].

#### **IMPORTANT**

If any discrepancy in any question is found in the Entrance Examination, the candidate is advised to write to Sub-Dean (Exam.), AIIMS, New Delhi – 110 608 within 24 hours.

(E-mail: subdeanexamsaiims@hotmail.com)

#### 8.7 MINIMUM CUT-OFF SCORES

In accordance with decision of the Governing Body, AIIMS, New Delhi dated 26.11.2009 and the past practice adopted by AIIMS, New Delhi, the minimum cut-off necessary in the Entrance Examination to determine eligibility for admission is:

**General Category** 50% OBC (Non Creamy Layer) 45% SC / ST 40%

**OPH Cut-offs of the respective category** 

Since the examination will be held in two shifts and a Normalization Procedure will be used (see 8.8); the Percentile score corresponding to the above cut-offs will be used to determine eligibility. In the event of the percentiles for the two shifts being dissimilar / unequal, the lower of the two will be the eligibility cut-off for that category for all candidates (i.e. both shifts).

For example if the 50% marks correspond to a Percentile score of 90 in Shift 1 and to a Percentile score of 88 in shift 2 then all those equal to or above 88 Percentile (Percentile score of 100 to 88)in both shifts will become eligible in General Category. Similar method will be adopted for the other categories to determine eligibility cut-offs.

#### **NORMALIZATION PROCEDURE** 8.8

This year, since there would be two shifts, a Normalization Procedure is being adopted as decided by experts based on analysis of past MBBS Entrance Examinations conducted by AIIMS, New Delhi. This will be utilized to decide on the inter-se merit / ranking [used during Counseling for allotment of seats] between those who appeared for the examination.

The normalization procedure that will be adopted is based on PERCENTILES.

#### **Percentile Scores**

Percentile scores are scores based on the relative performance of all those who appear for the examination. Basically the marks obtained are transformed into a scale ranging from 100 to 0 for each group (shift) of examinees.

The Percentile Score indicates the percentage of candidates that have scored EQUAL TO OR BELOW (same or lower raw scores) that particular Percentile in that examination. Therefore the topper (highest score) of each group (shift) will get the same Percentile of 100 which is desirable. The marks obtained in between the highest and lowest scores are also converted to appropriate Percentiles.

The Percentile score is the Normalized Score for this examination.

### The Percentile Scores will be calculated 7 decimal places to avoid bunching effect and therefore reduce ties.

In this method of scoring the HIGHEST SCORE in each paper (irrespective of the raw scores / percentage obtained) will be the 100 Percentile indicating that 100% of candidates have scores *equal to or lesser than* the the highest scorer/ topper for that shift. For example, in Shift 1 if the highest score is 80% and in Shift 2 the highest score is 82%, **both scores** would be normalized to 100 Percentile for their respective group / shift.

The lowest score would have a percentile depending on the total number of candidates who have taken the examination. Supposing 100000 students have taken the examination in Shift and let the highest score (A) for that group / shift be 160 / 200 (80%) and the lowest score (B) -3 / 200 (-1.5%). If there is no other candidate who has scores equal to either A or B, then the Percentile Score of A, the top scorer, shall be 100 [because all or 100% of candidates have scored EQUAL TO OR LESS THAN A]. The Percentile Score of B, the lowest scorer, shall be 0.001 since the percentage of candidates with scores EQUAL TO OR BELOW would be 0.001 [(1/100000)\*100]. If another candidate (C) had a raw score similar to that of A, then both A and C would have a Percentile Score of 100. Similarly if another candidate (D) had a raw score equal to that of B then both B and D would have a Percentile score of 0.002 [(2/100000)\*100]. Ties would therefore have similar Percentiles.

The following is a further explanation of the interpretation of the scores in an examination with 100 candidates.

- If candidate A's Percentile score is 100, it indicates that amongst those who have taken the examination, 100% have scored either EQUAL TO OR LESS THAN the candidate A. It also indicates that no candidate has scored more that candidate A.
- If candidate B's Percentile score is 90, it indicates that 90% of the candidates who have taken the examination have scored either EQUAL TO OR LESS than candidate B. It also indicates that remaining candidates have scored more than candidate B.
- If candidate C's Percentile score is 50, it indicates that 50% of the other candidates who have taken the examination have scored either EQUAL TO OR LESS than candidate C. It also indicates that remaining half of those who took the examination have scored more than candidate C.
- If candidate D's Percentile score is 30, it indicates that 30% of the candidates who have taken the examination have scored either EQUAL TO OR LESS than candidate D. It also indicates that remaining have scored more than candidate D.
- If candidate E's Percentile score is 1, it indicates that none of the candidates who have taken the
  examination have scored either EQUAL TO OR LESS than candidate E. It also indicates that all
  remaining candidates who took the examination have scored more than candidate.

#### 8.9 METHOD OF RESOLVING TIES

The overall merit / ranking shall be based on the Percentile scores of the Total Raw Scores.

The method adopted for breaking ties (similar Percentiles) shall be:

- 1. Biology: Higher Percentile scores in Biology will result in higher ranking
- 2. Chemistry: If Biology Percentiles do not break the tie, higher Percentile scores in Chemistry will result in higher ranking
- 3. Physics: If Biology and Chemistry Percentiles do not break the tie, higher Percentile scores in Physics will result in higher ranking
- 4. Age: If Biology, Chemistry, Physics Percentiles do not break the tie, the candidate elder by age will be ranked higher

## 8.10 BRIEF DESCRIPTION OF THE STEP-BY-STEP PROCEDURE FOR NORMALIZATION AND OF MERIT / RANKING IN THE AIIMS MBBS ENTRANCE EXAMINATION 2015

#### 1. Distribution of Examinees in two shifts

Applicants would be allotted into two groups randomly such that these groups are approximately equal in number. These two groups would be the First and Second shifts . This will ensure that there is no bias in the distribution of candidates who take the examination.

Further with a large population of examinees spread over the entire country such possibility of a bias becomes remote.

#### 2. Preparation of Results for each Shift

The examination results for each shift would be prepared in the form of

Raw Scores

Percentages

Percentiles (up to 7 decimal places) separately for each of the four subjects (Biology, Physics, Chemistry and General Knowledge) and the Total. The Percentile of the Total shall not be an aggregate or average of the Percentile of individual subjects.

The following 5 Percentiles would be calculated for each student

Let T, S1, S2, S3, S4 denote the raw marks obtained in Total, Biology, Chemistry, Physics and General Knowledge:

100 X No. of candidates from the group with TOTAL MARKS≤T Total Percentile (TP):

No. of candidates in the group / shift

100 X No. of candidates from the group with BIOLOGY ≤S1 Biology Percentile (S1P):

No. of candidates in the group / shift

Chemistry Percentile (S2P): 100 X  $\frac{\text{No. of candidates from the group with CHEMISTRY} \leq S2}{\text{CHEMISTRY}}$ 

No. of candidates in the group / shift

100 X No. of candidates from the group with PHYSICS ≤S3 Physics Percentile (S3P): No. of candidates in the group / shift

100 X No. of candidates from the group with GENERAL KNOWLEDGE ≤S4 General Knowledge No. of candidates in the group / shift Percentile (S4P):

#### 3. Preparation of Overall Rank / Merit List

The Percentile scores for the Total Marks for both shifts as mentioned above would be merged and arranged so as to derive an overall Merit List / Ranking.

#### 4. Resolving Ties

In case of a tie (identical Total Percentile) the order of deciding higher rank / merit would be: Percentile in Biology, Percentile in Chemistry, Percentile in Physics, Percentile in General Knowledge, elder by age.

#### Example of a hypothetical scenario in the preparation of Overall Ranking / Merit

1. Assuming there are 100000 candidates in each shift the Hypothetical Ranking would be:

| PERCENTILE : SHIFT 1 |             |             |             |             |                      |  |  |
|----------------------|-------------|-------------|-------------|-------------|----------------------|--|--|
| ROLL NO              | TOTAL       | Biology     | Chemistry   | Physics     | General<br>Knowledge |  |  |
| A1015                | 100.0000000 | 99.9872345  | 100.0000000 | 100.0000000 | 100.0000000          |  |  |
| A1020                | 99.9872385  | 100.0000000 | 99.9872345  | 99.8957721  | 99.9872365           |  |  |
| A1050                | 99.9872345  | 100.0000000 | 99.9872345  | 99.8956720  | 99.9872345           |  |  |
| - 1                  | 1           |             | 1           | - 1         | 1                    |  |  |
| <b>↓</b>             | <b>↓</b>    | <b>↓</b>    | <b>\</b>    | <b>↓</b>    | <b>\</b>             |  |  |
| A1001                | 0.0010000   | 0.0010000   | 0.0010000   | 0.0010000   | 0.0010000            |  |  |

The Percentiles in Shift 1 is calculated separately for the Total marks and the four subjects. The Percentile for the Total is NOT the aggregate nor the average of the Percentiles of each subject

2. A similar Table has been prepared for Shift 2.

|          | PERCENTILES : SHIFT 2 |             |             |            |                      |
|----------|-----------------------|-------------|-------------|------------|----------------------|
| ROLL NO  | TOTAL                 | Biology     | Chemistry   | Physics    | General<br>Knowledge |
| B2050    | 100.0000000           | 99.9872340  | 100.0000000 | 99.9872345 | 100.0000000          |
| B2035    | 100.0000000           | 100.0000000 | 99.9872345  | 99.8956721 | 99.9872345           |
| B2020    | 99.9872355            | 100.0000000 | 99.9872345  | 99.8956721 | 99.9872345           |
|          |                       | ,           | ,           | ,          | ,                    |
| <b>1</b> | Ų                     | Ŷ           | Ŷ           | Ŷ          | Ŷ                    |
| B2041    | 0.0010000             | 0.0010000   | 0.0010000   | 0.0010001  | 0.0010000            |

3. The next step would be to merge the results of both shifts using the using the Percentiles of Total for ranking.

| ROLL NO | TOTAL       |
|---------|-------------|
| A1015   | 100.0000000 |
| B2050   | 100.0000000 |
| B2035   | 100.0000000 |
| B2020   | 99.9872355  |
| A1020   | 99.9872345  |
| A1050   | 99.9872345  |
| A1001   | 0.0010000   |
| B2041   | 0.0010000   |
|         |             |

4. Please note that there are some candidates with same Percentile Scores (Ties). In the next step the ties would be resolved with the sequential application of Percentile Scores of Biology, Chemistry, Physics and the Date of Birth (age) as mentioned earlier.

The Final Ranking / Merit would be prepared after using resolving ties:.

| ROLL<br>NO | TOTAL<br>PERCENTILE | Biology<br>Percentile | Chemistry<br>Percentile | Physics<br>Percentile | Age | REMARKS                  |
|------------|---------------------|-----------------------|-------------------------|-----------------------|-----|--------------------------|
| A1015      | 100.0000000         | 99.9872345            |                         |                       |     | BIOLOGY<br>Percentile of |
| B2050      | 100.0000000         | 99.9872340            |                         |                       |     | B2035>                   |
| B2035      | 100.0000000         | 100.0000000           |                         |                       |     | B2050 ><br>A1015         |
| B2020      | 99.9872355          |                       |                         | _                     |     |                          |
| A1020      | 99.9872345          | 100.0000000           | 99.9872345              | 99.8957721            |     | PHYSICS<br>Percentile of |
| A1050      | 99.9872345          | 100.0000000           | 99.9872345              | 99.8956720            |     | A1020<br>>A1050          |
| 1          | - 1                 | - 1                   | - 1                     | 1                     |     | 1                        |
| <b>\</b>   | <b>\forall </b>     | <b>\</b>              | <b>\</b>                | <b>Å</b>              |     | <b>\</b>                 |
| A1001      | 0.0010000           | 0.0010000             | 0.0010000               | 0.0010000             |     | PHYSICS<br>Percentile    |
| B2041      | 0.0010000           | 0.0010000             | 0.0010000               | 0.0010001             |     | of B2041<br>>A1001       |

#### 4. The Final Ranking / Merit:

| RANK     | ROLL NO  |
|----------|----------|
| 01       | B2035    |
| 02       | B2050    |
| 03       | A1015    |
| 04       | B2020    |
| 05       | A1020    |
| 06       | A1050    |
| •        | _        |
| <b>↓</b> | <b>~</b> |
| 199999   | B2041    |
| 200000   | A1001    |

<sup>5.</sup> It may be noted that for the purpose of Counseling and subsequent admission to any of the AIIMS, the candidate is required to obtain the minimum qualifying criteria as described under 8.7 on page 13.

## SUMMARY OF EXAMINATION PATTERN (Please see the text for details and explanations)

|    |                                   | actums and explanations,   |
|----|-----------------------------------|--|
| 01 | Mode of Examination               | Computer Based Test (CBT) [Online]   |
| 02 | Duration of Examination           | 3½ hours (Three hours and thirty minutes)  |
| 03 | Date of Examination               | Monday, 01 June 2015   |
| 04 | Number of Shifts                  | 02 (Two)   |
| 05 | Timing of Examination             | First Shift: 09.00 AM to 12.30 PM<br>Second Shift: 03.00 PM to 06.30 PM  |
| 06 | Allocation of shift               | Random   |
| 07 | Location of Examination Centres   | Tentatively 154 cities in India  |
| 08 | Language of Paper                 | English / Hindi  |
| 09 | Type of Examination               | Objective Type   |
| 10 | Number of Questions               | One Paper of 200 (Two hundred)   |
| 11 | Type of Objective Questions       | Multiple Choice Questions (MCQs) Reason Assertion  |
| 12 | Distribution of Questions         | Physics: 60 Chemistry: 60 Biology (Botany & Zoology): 60 General Knowledge: 20   |
| 13 | Distribution of Type of Questions | MCQs 140 Reason Assertion: 60* [*All subjects except General Knowledge]  |
| 14 | Marking Scheme                    | Correct Answer: One mark (+)1 Incorrect Answer: Minus one-third (-)1/3 Unanswered / Marked for Review: 0   |
| 15 | Method of Cut-Off                 | Percentile corresponding to following Percentages: General 50%, OBC (Non- Creamy Layer) 45%, SC /ST 40%. In case percentile of both shifts are unequal the lower percentile of both shits shall be the cut off. (details on page 11) |
| 16 | Method of determining merit       | Overall merit by merging of Percentiles of Total scores of both shifts [First & Second shifts]   |
| 17 | Method of resolving ties          | In the following order: Percentile in Biology Percentile Chemistry Percentile in Physics Seniority by age  |

#### 9.1 MERIT LIST

Based on the result of the Competitive Entrance Examination, merit lists will be prepared as below based on Percentile Scores:

- (Res), Dated 1st July 1998, it is clarified that only such SC/ST/OBC candidates who are selected on the same standard as applied to general candidates shall not be adjusted against reserved vacancies. In other words, when a relaxed standard is applied in selecting an SC/ST/OBC candidates, for example in the age-limit, experience, qualification, permitted number of chances in written examination, extended zone of consideration larger than what is provided for General category candidates etc. the SC/ST/OBC candidates are to be counted against reserved vacancies. Such candidates would be deemed as unavailable for consideration against the unreserved vacancies. Therefore the reserved candidate will be considered on General Seat only if no relaxation of the eligibility level (i.e. % of marks) and at cut-off level in MBBS Entrance Examination is given.
- (b) Scheduled Caste candidates list
- (c) Scheduled Tribe candidates list
- (d) Other Backward Classes candidates list

The Counseling for allocation of all seven AIIMS for admission to MBBS course will be held at **AIIMS**, **New Delhi**. Details of the schedule will be intimated in the counseling letters which will be uploaded on website <a href="https://www.aiimsexams.org">www.aiimsexams.org</a>

## In each category i.e. UR, OBC, SC & ST, the total no. of candidate to be called for counseling will be 4 times the no. of seats available in each category.

All reserved category candidates who qualify in the open (general) merit list (4 times of the open category seats i.e. up to rank number 1348) shall necessarily attend the counseling for open category seats. If he/she is not present or if present, fails to or refuses to take a seat in open category, he/she shall not be allowed for attending the counseling for reserved seats. Those candidates from reserved category, who qualify & are allotted seats in open merit and wish to change his/her choice of institute under respective reserved category, will be required to participate in counseling for seats in these categories.

#### 9.2 COUNSELLING OVERVIEW

Those called for counseling have to report at venue site at the time on the date as stated in the Call Letter along with the following documents/certificates in **original**:

- I. Admit Card
- II. Call Letter issued by AIIMS, New Delhi.
- III. Proof of Date of Birth Matriculation/High School Certificate, Birth Certificate issued by local Municipal Corporation office indicating name and date of birth of the candidate.
- IV. Certificate/Mark sheet from the Board from which the candidate passed the 10+2 or equivalent examination and secured 60% marks (for UR and OBC candidates) or above in aggregate in the subjects of English, Physics, Chemistry (Organic & Inorganic) and Biology (Botany & Zoology). In case of Scheduled Caste/Scheduled Tribe candidates, candidates should have secured 50% marks or above in aggregate in the subjects of English, Physics, Chemistry (Organic & Inorganic) and Biology (Botany & Zoology).
- V. Migration certificate from the University/Board last attended the candidate.
- VI. Certificate from the prescribed authority on the prescribed form as appended in the *Prospectus showing that candidates belong to SC/ST/OBC/OPH category (applicable only*

If you have claimed in application that belong to a SC/ST/OBC/OPH category) (\*OBC certificate should be valid for central government jobs/Central Govt. Institutions only, otherwise claim for OBC reservation will not be considered).

- VII. Current passport size photograph (front pose) 6 copies.
- VIII One set of self attested copies of all the certificates.

It is mandatory for all candidates to be physically present i.e in person for counseling on the day as given above. No request for authorized representative on behalf of candidate will be entertained. If a candidate fails to come for counseling in person, she/he will be marked absent and her/his candidature will stand cancelled.

#### 9.3 COUNSELING PROCESS

The following process will be adopted for counseling for all 7 AIIMS.

- a. In the counseling process, the seats to be filled by open (UR) competition would be filled up first, wherein the candidates would be called for counseling based on merit alone irrespective of whether they belong to UR, SC, ST or OBC.
- b. Next, reservation categories like SC/ST/OBC candidates will be counseled to fill up the seats earmarked for them in their respective categories. During this process, if a candidate belonging to SC/ST/OBC who had taken admission under open competition, opts for other institution of his/her choice for which he or she would be eligible as per the rules of reservation, the seat vacated by him or her in open (UR) competition shall be filled with a candidate from the same reservation category only, in order of merit.

#### Note:

All reserved category candidates who qualify in the open (general) merit list (i.e. 4 times of the open category seats) shall necessarily attend the counseling for open category seats and shall exercise his/her option and then if, he/she desires to opt for a different institution in his/her respective reserved category, he/she may attend the counseling meant for that reserved category.

#### **Provided**

- a. If he/she is not present or if present, fails to or refuses to take a seat in open category, he/she shall not be allowed for attending the counseling for reserved seats.
- b. He/she cannot opt for institution under reservation, if he/she had already opted the same institution in open category.
- 9.3.1 In the counseling process, the seats to be filled by open (UR) competition would be filled up first, wherein the candidates should be called for counseling strictly by merit alone till the last unreserved seat is filled, irrespective of whether they belong to UR,SC, ST or OBC.
- 9.3.2 The counseling for reserved category seat (which will also be strictly by merit) would commence only after filling up of all the unreserved seats (i.e. open category seats).
- 9.3.3 If a meritorious reserved candidate belonging to SC/ST/OBC category, who has taken an unreserved seat in any institution after attending the open merit counseling, subsequently exercises his/her option to join a different institute in the reserved category counseling, the seat so vacated by this candidate would be available to next meritorious candidate belonging to that particular reserved category only. In other words If SC/ST/OBC candidate gets a seat in any institution under the unreserved category and if he/she opts different institution under reserved category of his/her choice the resultant vacated unreserved seat shall be allotted to same category candidate in order of merit. i.e. The vacated seat of meritorious reserved category

would be immediately added to the seats available under that reserved category in the institute he/she had opted during counseling for UR seat.

<u>Note</u>: For example - if a SC meritorious candidate who has initially opted a X institution from open category, vacates a seat in open category because he wants to take Y institution from reserved category during his counseling in reserved category, the same seat (i.e. UR seat of X institute ) which is vacated by him/her shall be made available to the next SC candidate in order of merit.

- 9.3.4. For allocation of seats, candidates are required to be present in person. Candidates will exercise their choice of the Institute when called during the counseling as per their rank in respective category. Choice thus made will be final.
- 9.3.5. The following are the allocated seats in various AIIMS for Indian Nationals

| Name of Institution | Total seats | UR  | ОВС | SC  | ST |
|---------------------|-------------|-----|-----|-----|----|
| AIIMS, New Delhi    | 72          | 37  | 19  | 11  | 5  |
| AIIMS, Bhopal       | 100         | 50  | 27  | 15  | 8  |
| AIIMS, Bhubaneswar  | 100         | 50  | 27  | 15  | 8  |
| AIIMS, Jodhpur      | 100         | 50  | 27  | 15  | 8  |
| AIIMS, Patna        | 100         | 50  | 27  | 15  | 8  |
| AIIMS, Raipur       | 100         | 50  | 27  | 15  | 8  |
| AIIMS, Rishikesh    | 100         | 50  | 27  | 15  | 8  |
| TOTAL               | 672         | 337 | 181 | 101 | 53 |

<sup>\*3%</sup> OPH reservation as per rules will be provided in each institute.

- 9.3.6. Those candidates who opt for AIIMS, New Delhi and are allotted seat in AIIMS, New Delhi, will be required to report at 9:00 AM on 10<sup>th</sup> & 11<sup>th</sup> July, 2015 for medical Academic and admission formalities. These students are required to report for orientation program which will commence on 16<sup>th</sup> July 2015 and joining on this date is mandatory for all. They will also have to attend orientation programme from 3<sup>rd</sup> to 11<sup>th</sup> August, 2015.
- 9.3.7. Those selected for AIIMS Bhopal, Bhubaneswar, Jodhpur, Patna, Raipur, and Rishikesh would be guided by the help desk counter of respective AIIMS at the venue of counseling (i.e. Jawaharlal Auditorium, AIIMS, New Delhi). The help desk will provide the details of the admission process in their respective AIIMS.
- 9.3.8. In case during the **open selection**, if any ST seat remains vacant (after calling all eligible candidates of ST category) then these vacant seats will be transferred to SC category and vice versa. Any SC/ST seats which remains vacant (after calling all eligible candidates of SC/ST category) shall be made available to the general category. Similarly, in case the OBC seats remains vacant after calling all eligible OBC candidates, then these vacant seats shall be made available to the general category candidates.

- **9.3.9. Inter se merit** of two or more candidates in the same category obtaining equal total Percentile Scores in the competitive Entrance Examination will be determined in order of:
  - (a) Candidates obtaining higher in **Biology** in the Entrance Examination.
  - (b) Candidates obtaining higher in **Chemistry** in the Entrance Examination.
  - (c) Candidates obtaining higher in **Physics** in the Entrance Examination.
  - (d) Candidates **older** in age to be preferred.

For detailed explanation refer to section 8.

#### 10.0

#### **DECLARATION OF RESULTS**

- 10.1 The list of candidates who qualify for counseling to the M.B.B.S. course would be declared tentatively by **18**<sup>th</sup> **June, 2015.** Roll numbers of candidates who qualify for admission will be displayed on notice board of Examination Section, AIIMS. The result will also be available on AIIMS website <a href="www.aiimsexams.org">www.aiimsexams.org</a>.
- 10.2 The Institute will not intimate individual unsuccessful candidates regarding the result of Entrance Test. No correspondence in this regard will be entertained. However, the marks/ Percentile Scores of individual candidate will be made available on AIIMS Website <a href="https://www.aiimsexams.org">www.aiimsexams.org</a> after completion of the admission process.
- 10.3 Requests for re-evaluation/re-checking will not be entertained under any circumstances.
- 10.4 Selected candidates are required to report to the respective AIIMS to undergo **medical Examination** by a Medical Board consisting of Faculty Members set up by the respective Institute. If, in the assessment of the Medical Board, a candidate is found medically unfit to the course, then he/she will be not admitted and the decision of the Medical Board shall be final.

11.0

#### **ANTIRAGGING MEASURES**

#### 11.1 SUPREME COURT RULES REGARDING ANTI RAGGING

As per direction of the Hon'ble Supreme Court of India, the Government has banned ragging completely in any form inside and outside the campus and all the AIIMS authorities are determined not to allow any form of ragging. Whosoever directly or indirectly commits, participates in, abets or instigates ragging within or outside any of the AIIMS shall have an FIR lodged against him/her and he/she will be suspended or rusticated from the institution and shall also be liable to be fined which may extend to Rs. 10,000/-. In case the applicant for admission is found to have indulged in ragging in the past or if it is noticed later that he/she has indulged in ragging, admission can be refused or he/she shall be expelled from the educational institution. The punishment may also include, suspension from attending the classes, withholding/ withdrawing fellowship/ scholarship and other financial benefits or withholding the result.

#### 11.2 ANTI RAGGING REGISTRATION

Selected candidates shall register himself/herself in the website www.antiragging.in / www.amanmovement.org and take a print out and submit the self-attested printout to Academic Section with 7 days.

#### **ADMISSION TO AIIMS, NEW DELHI**

#### 12.1 GENERAL

Admitted candidates must join classes on 1<sup>st</sup> August, 2015 (16<sup>th</sup>July, 2015 for AIIMS, New **Delhi**). The admission of the candidates, who fail to join the Course by the date stipulated in the letter of intimation, shall automatically be cancelled and such seats shall then be offered to the candidates on the waiting list in order of merit in the same category.

Normally no candidate, Indian or Foreign, will be admitted to the MBBS course beyond 30<sup>th</sup> September of the year of the admission. No candidate except foreign nationals will be admitted under any circumstances beyond 30<sup>th</sup> September of the year of admission. The candidates who are admitted after 30<sup>th</sup> September will be eligible for appearing in the First Professional Examination only with the next batch of students.

Candidates selected for admission to the MBBS course at the AIIMS after verification of their eligibility and offered admission should bring the following original certificates/testimonials/documents at the time of admission:

- I. Certificate of having passed the 10+2 or equivalent Examinations, showing the subject offered by him/her in the Examination
- II. Certificate from the Board from which he/she passed the High School/Higher Secondary Examination, showing his/her date of birth.
- III. Certificate/Mark sheet from the Board from which he/she passed the 10+2 or equivalent Examination showing that he/she has secured 60% or more marks (50% in case of SC/ST/Orthopaedic Physically handicapped candidates) in aggregate in English, Physics, Chemistry and Biology.
- IV. Migration Certificate from the University/Board last attended by him/her.
- V. Applicable only to candidate belonging to Scheduled Caste/Tribe/OBC/OPH Category:
  - a. SC/ST Certificate issued by the competent authority. Community should be clearly
  - b. mentioned in the certificate.
  - c. OBC Certificate issued by the competent authority. The sub-caste should tally with the **central list** of OBC. OBC candidates should not belong to Creamy layer. OBC certificate must be in the prescribed format.
  - d. Certificate from prescribed authority showing that he/she belongs to Orthopaedic Physically Handicapped Category.

#### 12. 2 FEES & OTHER PAYMENTS

#### A. Indian Nationals:

The dues are to be paid in cash immediately, after you have been declared medically fit in the Medical Board of the Institute as per details given below:

| SI No. | Academic & Other Fees | Amount in ` | Hostel & Other Fees          | Amount in ` |
|--------|-----------------------|-------------|------------------------------|-------------|
| 1      | Registration Fee      | 25.00       | Hostel Rent*                 | 990.00      |
| 2      | Caution Money         | 100.00      | Gymkhana Fee                 | 220.00      |
| 3      | Tuition Fee           | 1350.00     | Pot Fund                     | 1320.00     |
| 4      | Laboratory Fee        | 90.00       | Electricity Charges          | 198.00      |
| 5      | Student Union Fee     | 63.00       | Mess Security (Refundable)   | 500.00      |
| 6      |                       |             | Hostel Security (Refundable) | 1000.00     |
|        | Total                 | 1628.00     | Total                        | 4228.00     |

#### ABOVE FEES ARE SUBJECT TO REVISION

The above payment is to be made in Cash. Please Note that Cheques, Drafts, Money Orders etc. will not be accepted in any case, Extension of date for payment of dues will not be permitted in any case.

<sup>\*</sup>Hostel accommodation will be provided subject to availability

#### **B. Foreign Nationals:**

Tuition fees of US \$ 75,000/-(divided in 3 equal installments for pre-clinical phase, para clinical phase and clinical phase of MBBS course) will be charged from the foreign national students admitted to MBBS course at AIIMS.

#### 12.3 SEMESTERS

First Semester: 1st August to 13th December (16th July to 13th December for AIIMS New Delhi)

Second Semester: 1st January to 15th July

M.B.B.S. students in the pre-clinical course shall avail of full winter vacation from 14<sup>th</sup> December to 31<sup>st</sup> December and summer vacation from 16th July to 15th August. In para-clinical and clinical courses, students shall avail of only one half of the vacation. i.e. halves of winter vacation from 14th December to 31st December and summer vacation from 16th May to 15th July.

#### 12.4 ATTENDANCE

Attendance to MBBS course is compulsory.

Every MBBS student must obtain 75% attendance in aggregate with a minimum of 65% in each of the subjects before they are permitted in the 1st, 2nd and Final Professional Examinations.

Those students who obtain 70% attendance will be permitted in the professional Examinations with the permission of Dean/Director. Such cases will be considered on the merit of each case.

Students who obtain the permission to participate in the various Inter-Medical College/Inter Institutional festivals outside the AIIMS and those who participate /organize the PULSE programme at AIIMS will be considered for some relaxation in the attendance. (Authority Academic Committee meeting held on 17/6/2005 and approved by Governing Body on 5/7/2005)

Any student with attendance less than 70% in aggregate and 65% in each of the subject will NOT BE PERMITTED IN THE 1st, 2nd & final Professional Examination.

#### 12.5 EXAMINATIONS IN FIRST MBBS

The Schedule of semester Examinations in the First Professional MBBS is as under:

| Semester Examinations                | Dates  |
|--------------------------------------|--|
| First Mid Semester                   | October Examination is generally started by 10th of the month and it takes about 8-10 days time  |
| First End Semester                   | <b>December</b> Examination generally starts in the first week of December to be finished by 13th December and it usually takes about 8-10 days time |
| Second End Semester                  | March Examination generally begins by 10th of the month and it usually takes about 8-10 days time  |
| First MBBS Professional Examination  | July Examination is generally held in the first and second weeks of July   |
| First MBBS Supplementary Examination | <b>November</b> Examination is generally held in the second weeks of November  |

#### 12.6 ATTEMPTS

If a student does not qualify/pass MBBS 1st Professional Examination in 3 attempts (regular & supplementary) and 2nd Professional Examination/3rd Professional Examination in 4 attempts i.e. 2 regular plus 2 supplementary Examinations (for all subjects) for each phase then the name of such students will be struck off from the rolls of the Institute. However, in case such rules are modified at any time the appropriate rules shall apply.

#### 12.7 WEIGHTAGE FOR INTERNAL MARKS

First MBBS students who do not clear the First MBBS Professional Examination will be allowed to take the supplementary Examination only if they have 40% marks in their internal assessment in each subject independently in theory and practical components. Once they are found eligible for the supplementary exam, 25% of weightage will be carried forward from internal assessment and 75% will be allotted to the Supplementary Examination.

In case internal assessment is less than 40% the student will not be allowed to sit in the Supplementary Examination and will be made to repeat the 1st year but this non-appearance will not be counted as an attempt. The same weightage of marks will be applicable when they appear for the exam in the next year.

#### 12.8 COMPULSORY ROTATORY INTERNSHIP TRAINING

After passing the Final M.B.B.S. Examination, all the candidates will be required to do compulsory internship for a period of one calendar year (12 months) in the hospital and rural health centers recognized by the AIIMS. During the internship period, the interns are allowed a total of 15 days leave in full term of one year.

The degree of M.B.B.S. shall be awarded after satisfactory completion of one year's internship.



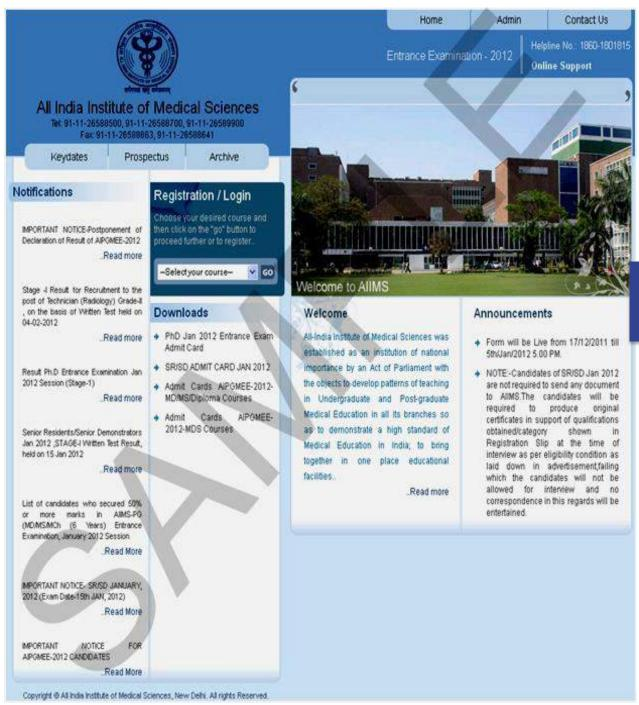
| Code | States & Union Territory |  |
|------|--------------------------|--|
| 01   | Andhra Pradesh           |  |
| 02   | Arunachal Pradesh        |  |
| 03   | Assam                    |  |
| 04   | Bihar                    |  |
| 05   | Chhattisgarh             |  |
| 06   | Delhi                    |  |
| 07   | Gujarat                  |  |
| 08   | Goa                      |  |
| 09   | Haryana                  |  |
| 10   | Himachal Pradesh         |  |
| 11   | Jammu & Kashmir          |  |
| 12   | Jharkhand                |  |
| 13   | Karnataka                |  |
| 14   | Kerala                   |  |
| 15   | Madhya Pradesh           |  |
| 16   | Maharashtra              |  |
| 17   | Manipur                  |  |
| 18   | Meghalaya                |  |

| States & Union Territory | Code |
|--------------------------|------|
| Mizoram                  | 19   |
| Nagaland                 | 20   |
| Orissa                   | 21   |
| Punjab                   | 22   |
| Rajasthan                | 23   |
| Sikkim                   | 24   |
| Tamil Nadu               | 25   |
| Tripura                  | 26   |
| Uttar Pradesh            | 27   |
| Uttarakhand              | 28   |
| West Bengal              | 29   |
| Andaman & Nicobar        | 30   |
| Chandigarh               | 31   |
| Dadra & Nagar Haveli     | 32   |
| Daman and Diu            | 33   |
| Lakshadweep              | 34   |
| Puducherry               | 35   |

#### **USER'S MANUAL 2015**

[Important Instructions for Applicants Filling M.B.B.S-2015 Online Registration Form ]

- Open the Website of All India Institute of Medical Sciences.
- The URL of the website is http://www.aiimsexam.org.
- The home page shown below should appear on the screen



#### **A2.1 OPENING PAGE FOR REGISTRATION**

#### After opening the website, the next step is Registration

Using the **Registration/Login** an Applicant can navigate to the desired section of the site. If an Applicant is accessing the website for the first time then register yourself in http://www.aiimsexam.org.



#### Registration/Login

- A. Select your course in the **Registration/Login** section.
- B. Click, Go button in the **Registration/Login** section.



Login Page is shown below, if you are a **New Applicant**, click on the **Proceed** button on New Registration Section. This will direct the New Registrant to the **Application Form** page.

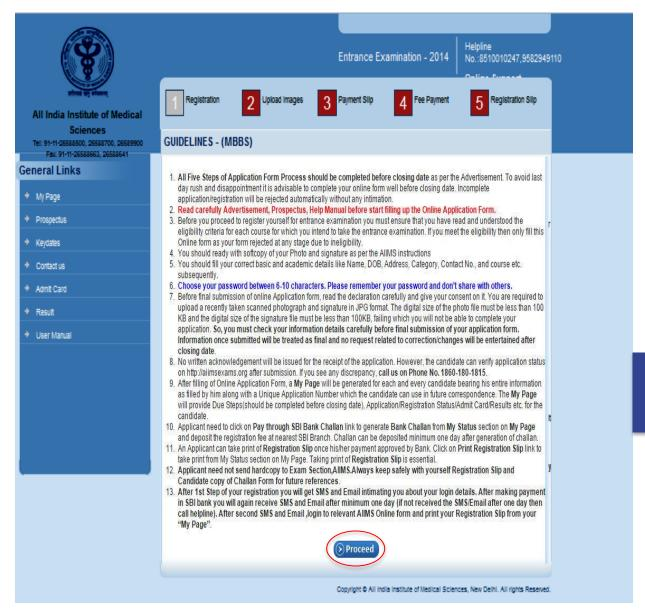


If you have already applied then enter your Application No and Password, which is already sent through SMS and Email at the time of registration and click **Login** button.

Applicant must ensure that their mobile number is not registered with DND (Do Not Disturb) service. Applicant must check his/her E- mail Inbox, Junk mail & Spam) after registration.

#### **A2.2 GUIDELINES PAGE**

On clicking on New Registration the applicant will be directed to the Guidelines page. All applicants are advised to read the guidelines and instructions carefully



Click on the **Proceed** button once the guidelines and instructions have been read

#### **A2.3 APPLICATION FORM**

All New Registrants, on clicking the "Proceed" button will be directed to the following page The Application Form is to be filled. All starred items are mandatory

| APPLICATION FO   |   |   |  | Fields mentioned with * sign are mandatory   |
|--|---|---|--|--|
| Candidate is required  | to press the "Save & Pro  |   |  | Registration detail for the completion of first  |
|  |   | step of Re  | gistration process.  |  |
| Course Applying.*  | Select  | •   |  |  |
| Applicant's Name.*   |   | <b>@</b>  | Date of Birth.*  | 100  |
| Father's Name.*  |   | - 0   | Mother's Name.*  | •  |
| Gender.*   | C Male C Female   | 0   | Category *   | Select   |
| Orthopaedic Physically<br>Handicapped  | CYes CNo @  |   | Nationality  | C Indian C Others 🚱  |
| State of Domicile(See A  | ppendix-1 of the prospec  | ctus) :*  | 100  | -Select-   |
| Language in which Que  | stion paper is desired.*  |   |  | C Hindi C English 😢  |
| Address Details 🕏  |   |   |  |  |
| Mailing Address  |   | - 4   | Permanent Address  | Y  |
| Address :*   |   | _   | Address .*   |  |
| State :*   | Select  | Y   | State :  | Select   |
| City:*   |   | -   | City .*  | *  |
| Pin Code :   |   | -0.   | Pin Code :   |  |
|  |   |   | (Click here if Permane   | ent Address is same as filled Mailing Address  |
| Contact Details @  |   |   | V X  |  |
| Telephone No.:   |   |   | Fax No.:   |  |
| Mobile No.*  |   |   |  |  |
| Login Details @  |   | V   |  |  |
| Please reme  | ember or do make a not  | e of your login   | details as you may requi   | re this for future communications.   |
| Email ID.*   |   |   |  |  |
| Password.*   |   |   | (Passv   | vord length should be 6 to 10 characters long  |
| Confirm Password.  |   |   |  |  |
| DECLARATION *  | Kindly Check  | & agree with  | the declaration mentioned  | d below before submitting Registration Form  |
| ☐ Lagree to abide  | by the rules and regula   | tions governir  | ng this examination and a  | s contained in the prospectus.   |
| UNDERTAKING/DE<br>have not concealé<br>shall be liable to<br>proceedings in re | CLARATION: I solemnly<br>d any information. I real<br>civil/criminal prosecution<br>spect of any civil/crimin | affirm that the<br>ise that if any<br>n and also fo<br>hal offence al | information furnished at<br>information furnished he<br>rgo my claim to the seat<br>leged to have been com | ove is true and correct in all respects. I<br>rein is found to be incorrect or untrue; I<br>in the institute. Futher, I affirm that no<br>imitted by me are pending before any<br>is examination and as contained in the |
|  |   | ( Sav   | e & Proceed  |  |
|  |   |   |  |  |

After the required information is filled, kindly **check the undertaking / declaration** and click on **Save & Proceed** button.

A Confirmation Form will next appear

#### **A2.4 APPLICATION CONFIRMATION**

After clicking on **Save & Proceed** button, a confirmation page will appear This should be used to re-check the details entered by the applicant. To confirm your details click on **Save & Proceed** button otherwise click on **Edit** button to edit the details.



In case there is an error while filling the form or some entry is required to be changed click on the "Edit" button that would redirect to the Application Form page.

If the details filled-in are confirmed clicking on the "Save and Proceed" button, will finalize the Application form and applicants will receive an SMS and an email indicating the Application Number and password along with the status of application.

#### **A2.5 EDITING APPLICATION**

The Edit button redirects the Confirmation page to the Application Form for correction of wrongly entered entries by applicants.

| 12-1                                       |  |  |   |
|--|--|--|---|
| Candidate is required                      |  | button after filling his complete Re<br>p of Registration process.   | egistration detail for the completion of first  |
| Course Applying:*                          | MBBS 💌   |  |   |
| Applicant's Name:*                         | VIKASH KUMAR   | Date of Birth.*  | 05/02/1984  |
| Father's Name.*                            | S PRASAD   | Mother's Name.*  | M DEVI  |
| Gender.*                                   | Male   | Category:*   | 04 - OBC(Creamy Layer 💌 😻   |
| Orthopaedic Physically<br>Handicapped :*   | C Yes Ro 🕡   | Nationality:   | © Indian C Others   |
| State of Domicile(See A                    | ppendix-1 of the prospectus):*                                       |  | 04 - Bihar 💌 🗼  |
| Language in which Que                      | stion paper is desired.*   |  | C Hindi C English C   |
| Address Details @                          |  |  |   |
| failing Address                            |  | Permanent Address  |   |
| Address :*                                 | H-25A, Ground Floor, Shakar  | Address :*   | H-25A, Ground Floor, Shakarpur  |
| State :*                                   | 06 - Delhi   | State **   | 06 - Delhi  |
| City:*                                     | Delhi  | City:*   | Delhi   |
| Pin Code :                                 | 110092   | Pin Code:  | 110092  |
|  |  | (Click here if Permanen  | t Address is same as filled Mailing Addres:   |
| Contact Details 🚱                          |  |  |   |
| Telephone No.:                             |  | Fax No.:   | -   |
| Mobile No.*                                | 9711253396   |  |   |
| Login Details 🌚 🦣                          |  |  |   |
| Please reme                                | ember or do make a note of you                                       | r login details as you may require   | this for future communications.   |
| Email ID.                                  | vikkumarash@gmail.com  |  |   |
| Password.*                                 | *****  | (Passwo  | ord length should be 6 to 10 characters long  |
| Confirm Password.*                         |  |  |   |
| DECLARATION *                              | Kindly Check & agre  | e with the declaration mentioned   | below before submitting Registration Form   |
| ▼ I agree to abide                         | by the rules and regulations g                                       | overning this examination and as   | contained in the prospectus.  |
| have not concealed<br>shall be liable to c | d any information. I realise that<br>avil/criminal prosecution and a | t if any information furnished here<br>also forgo my claim to the seat in<br>nce alleged to have been comm | we is true and correct in all respects. I<br>sin is found to be incorrect or untrue; I<br>in the institute. Futher, I affirm that no<br>nitted by me are pending before any |
|  | dia. I agree to abide by the rule                                    | es and regulations governing this  | examination and as contained in the   |

On clicking the "Save and Proceed" button the Confirmation Form would appear. If the details filled-in are confirmed clicking on the "Save and Proceed" button, will finalize the Application form and applicants will receive an SMS and an email indicating the Application Number and password along with the status of application.

#### A2.6 UPLOADING IMAGES

#### Please see Appendix A3 for requirements realted to images

Applicants need to upload their latest Photograph and Signature and left thumb impression

If Applicant does not have Photograph / Signature / Thumb impression at the time of **Registration** just click on **Skip** button

Applicant can upload Photograph, Signature and Left Thumb impression from My Page.



Preview of Candidate Photo and Signature must be clearly visible to candidate If the photo/signature image is small or not visible in preview on website online then it is likely that the photo/signature is not as per the AIIMS prescribe format and the application will be rejected. All applicants are required to be careful while uploading photo and signature.





#### **CROPPING IMAGES**

If Applicants have scanned image of Photo and Signature that need to be cropped the following steps may be helpful:

- 1. Scan the image of Photograph and Signature
- 2. On uploading provision for cropping exist as in the same page
- 3. For Photograph/Signature:

Open the file in MS-Paint

Select **Photo** and press **Ctrl+c** or **Copy** from **Edit** menu,

Paste the copy image to new window of MS-Paint

Save it in jpg format

#### **A2.7 ALREADY REGISTERED APPLICANTS**

If already registered, applicants are required to enter Application No and Password



If the details provided are correct & matches with registered record then My Page will open



My Page displays the status of an applicant. In this page an applicant can see his/her General Details, Due Steps, Registration Fee Status, Registration Slip Status etc.

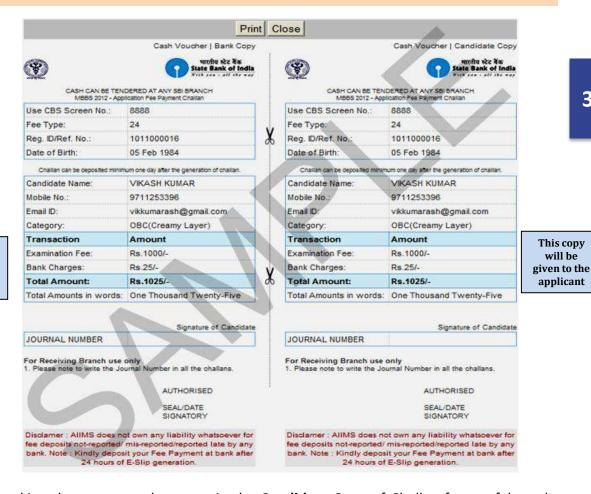
#### **A2.8 PAYMENT**

Applicants need to click on **Pay through SBI Bank Challan** link to generate **Bank Challan** from **My Status** section on **My Page** and deposit the registration fee at nearest **SBI** Branch.



Challan can be deposited only after a minimum of one day after generation of challan

Applicants should complete the process of Application and payment well in advance and not wait till the last day to avoid disappointment.



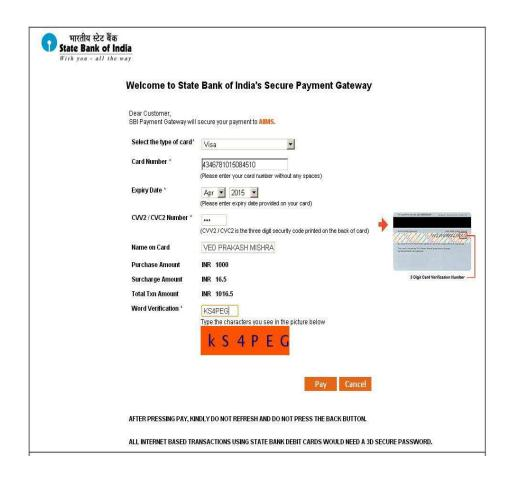
This copy will be retained by the bank

After making the payment please retain the **Candidate Copy** of Challan form safely and the **Bank Copy** will be retained by the Bank.

### **A2.9 PAYMENT THROUGH DEBIT/CRIDIT CARD**



| भारतीय स्टेट बैंक<br>State Bank of India<br>With you - all the way |  |  |
|--|--|--|
| Welcome to State   | Bank of India's Secure Payment Gateway   |  |
| Dear Customer,<br>SBI Payment Gateway will s                       | secure your payment to AllMS.  |  |
| Select the type of card*   | Select   |  |
| Card Number *  | (Please enter your card number without any spaces)   |  |
| Expiry Date *  | MM YYYYY  (Please enter expiry date provided on your card)   |  |
| CVV2 / CVC2 Number *   | (CVV2 / CVC2 is the three digit security code printed on the back of card)   | For carbon since, of 90000000 Autors invarious one of Autors invarious one of Autors in Autors i |
| Name on Card   | (4.12, 5.12, 5.11, | The same the contract of the agency of contract of the contract.  The same the contract of the |
| Purchase Amount  | INR 1000   |  |
| Surcharge Amount<br>Total Txn Amount                               | INR 16.5   | 3 Digit Card Verification Number ——  |
| Word Verification *  | INR 1016.5  Type the characters you see in the picture below   |  |
|  | ks4PEG   |  |
|  | Pay Cancel   |  |
| AFTER PRESSING PAY, KIN  | DLY DO NOT REFRESH AND DO NOT PRESS THE BACK BUTTON.   |  |
| ALL INTERNET DACED TOA   | MERCTIONS HOME STATE DRING DEDIT CRIDE MICHIED MEETER & 2D CE  | CUDE DACCIAIODD  |









Please select an option to continue with the transaction.

- I want to use Verified by Visa® password and authenticate the transaction.
- I want to generate One Time password(OTP) and authenticate the transaction.(This facility is not available for J&K registered numbers.)





This page will automatically timeout after 180 seconds.

#### **A2.10 GENERATION OF REGISTRATION SLIP**

An Applicant can take print of **Registration Slip** once his/her payment approved by Bank. Click on **Print Registration Slip** link to take print from **My Status** section on **My Page.** 



#### Do not send the hard copy of any document to AIIMS

Always keep Application No., Password, Email and printed Registration Slip & Candidate Copy of Challan Form safely for future references

These would be required at several stages of the selection and admission process including Counselling

# Candidates are required to upload their Photograph, Signature and Left Thumb Impression during Online Application

- 1. One (1) recent color passport size photograph with white background is required.
- It shout be taken professionally.
- 3. Black & White / Polaroid photographs are NOT acceptable.
- 4. Photograph MUST be taken on or after 17-03-2015.
- 5. Photograph must be taken with name of candidate (as in application) and date of taking photograph



- i. The photograph must be clicked with a placard that is held by the candidate, indicating name of candidate and date of taking photograph with white background. In case name and date are written on the photograph after taking it, the application will be rejected.
- ii. The name and date on the photograph must be clear and legible.
- 6. Candidate must have in softcopy/digital of passport size photograph and save it as "Candidate Photograph.jpg" (supported formats include gif, png, jpg, jpeg) provided by photographer. Keep size of photograph minimum, as the maximum size limit is 100 KB.

#### A3. 1 INSTRUCTIONS FOR UPLOADING PHOTOGRAPH

- Candidates must upload Photograph, Signature and Left Thumb Impression to correct specified fields. Do not make any mistake in uploading signature and Photograph.
- 2. To upload "Candidate Photograph.jpg"
  - a. Click "Browse" Button right to the photograph field.
  - b. Select the Scanned "Candidate Photograph.jpg" file from saved location and click "Open" Button.
  - c. Please see page number 39 to 41 for details of the requirements of the photograph for submission with the online application form.

## **A3.1: INSTRUCTIONS ON ACCEPTABLE PHOTOGRAPH**

| Notacceptable<br>Photograph | Reason for Rejection                  | Acceptable                   |
|-----------------------------|---------------------------------------|------------------------------|
| Name: XXXXXX<br>24.02.2015  | Poor digital Resolution(100x75)       | Name: XXXXXX<br>24.02.2015   |
| M ELME                      | Facial area is less than 50% of total | Name: XXXXXX<br>24.02.2015   |
| Name: XXXXXXX<br>24.02.2015 | Coloured background                   | Name: XXXXXX<br>24.02.2015   |
| Name: XXXXXX<br>24.02.2015  | Shadowon face                         | Manne: XXXXXXX<br>24.02.2015 |
| Name: XXXXXX<br>24.02.2015  | Dark/Tinted Spectacles or Sunglasses  | Name: XXXXXXX<br>24.02.2015  |

## **A3.1: INSTRUCTIONS ON ACCEPTABLE PHOTOGRAPH**

| Notacceptable<br>Photograph | Reason for Rejection             | Acce | ptable                |
|-----------------------------|----------------------------------|------|-----------------------|
| Name: XXXXXX<br>24.02.2015  | Too much glare on spectacles     |      | :: XXXXXXX<br>02.2015 |
| Name: XXXXXX<br>24.02.2015  | Spectacle rim over eyes          |      | 2: XXXXXX<br>02:2015  |
| Name: XXXXXX<br>24.02.2015  | Lock of hair over eyes           |      | :: XXXXXXX<br>02.2015 |
| Name : XXXXXX<br>24.02.2015 | Not looking straight into camera |      | e: XXXXXX<br>.02.2015 |
| Harne: XXXXXX<br>24.02.2015 | Cropped image                    |      | 2: XXXXXX<br>02.2015  |

## **A3.1: INSTRUCTIONS ON ACCEPTABLE PHOTOGRAPH**

| Not acceptable<br>Photograph | Reason for Rejection  | Acceptable                  |
|------------------------------|---|-----------------------------|
| Name: XXXXXX<br>24.02.2015   | Improper flash or Improper lighting   | Name: XXXXXXX<br>24.02.2015 |
| Name: XXXXXXX<br>24.02.2015  | Photo taken with mobile phone (including "selfies") resulting in distorted face | Name: XXXXXX<br>24.02.2015  |
| Name: XXXXXXX<br>24.02.2015  | Distortion due to enlargement of an original smaller image                      | Name: XXXXXX<br>24.02.2015  |
|                              | Name of applicant and Date of photograph not present                            | Name: XXXXXX<br>24.02.2015  |
| Name: XXXXX<br>24.02.2015    | Black & White Photographs   | Name: XXXXXX<br>24.02.2015  |

#### A3.2 INSTRUCTIONS FOR UPLOADING THUMB IMPRESSION

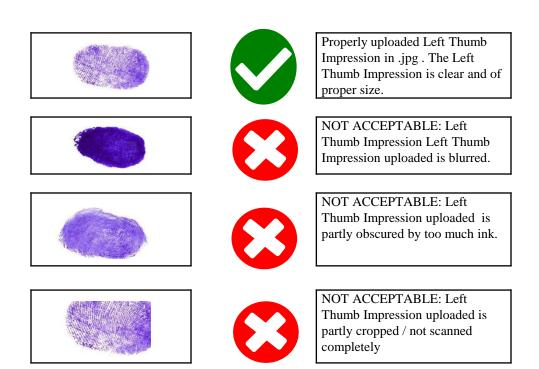
#### LEFT THUMB IMPRESSION

- 1. Applicant should put his/her Left Thumb Impression in an area of 2" × 3" on paper with stamp pad.
- 2. Scan that paper. Supported formats of the images include gif, png, jpg, jpeg.
- 3. Cut **Left Thumb Impression** area of 2" × 3" and save it as **"Candidate Left Thumb Impression.jpg".** Keep size of Signature minimum, as the maximum size limit is **10 KB to 100 KB**.

#### **UPLOADING LEFT THUMB IMPRESSION**

To upload "Candidate Left Thumb Impression.jpg"

- a) Click "Browse" Button right to the signature field.
- b) Select the Scanned "Candidate Left Thumb Impression.jpg" file from saved location and click "Open" Button.

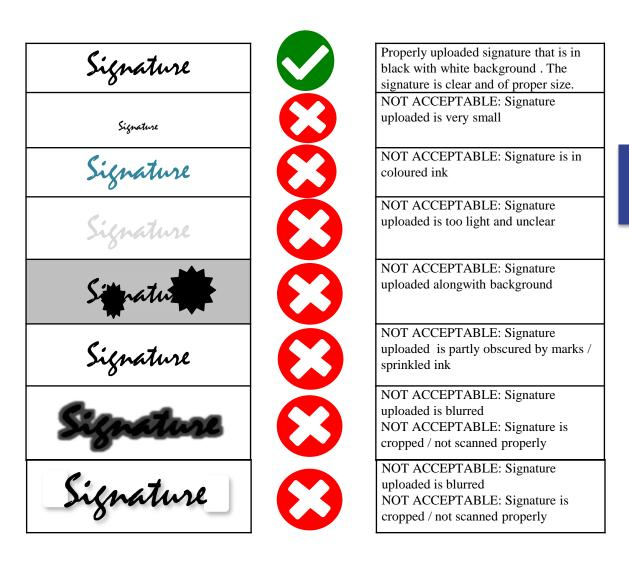


### A3.3 INSTRUCTION FOR UPLOADING SIGNATURE

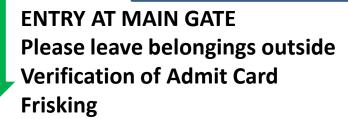
- Candidate put his/her signature in an area of 2" × 3" on paper with a black ball point pen.
- 2. Scan that paper. Supported formats of the images include gif, png, jpg, jpeg.
- 3. Cut Signature area of 2" × 3" and save it as "Candidate Signature.jpg". Keep size of Signature minimum, as the maximum size limit is 10 KB to 100 KB.

#### **UPLOADING SIGNATURE:**

- 1. To upload "Candidate Signature.jpg"
  - a. Click "Browse" Button right to the signature field.
  - b. Select the Scanned "Candidate Signature.jpg" file from saved location and click "Open" Button.
- 2. DO NOT UPLOAD signature in A4 size format / complete paper as this later on result in difficulty in getting their admit cards.



3 Click submit button



Directions to Allotted Hall / Room / Lab

# FOLLOW DIRECTIONS TO ALLOTTED SEAT



**FOLLOW DIRECTIONS TO ALLOTTED SEAT** 

**Examination Hall** 

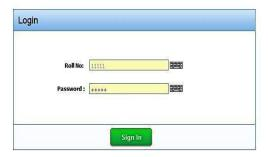
**Buffer Computer** 

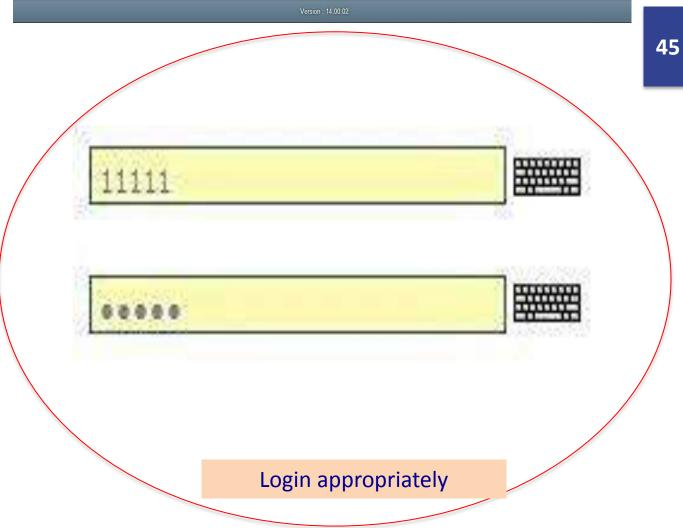


- REMAIN SEATED IN THE ALLOTTED SEATED AND FOLLOW INSTRUCTIONS
- FAMILIARIZE WITH LOGIN PROCEDURES
- DO NOT USE KEY BOARD
- IN CASE OF DIFFICULTY RELATED TO LOGIN ETC SEEK ASSISTANCE OF INVIGILATORS ON DUTY
- BUFFER COMPUTERS ARE TO BE USED ONLY IN CASE OF TECHNICAL DIFFICULTY WITH ALLOTTED COMPUTER

### **A5.1 LOGIN**









# **Candidate Details**

Roll No : 11111

Name : John Smith

Date of Birth (DD-MM-YYYY): 22-05-1988

Back

Check details



# Time Left :209:39 John Smith

Note the Countdown Clock in the upper right hand corner. It will start with the allotted time and become zero at the end of the Examination.

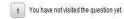
The countdown timer will start whenever **you** begin the Examination and will end at the allotted time.

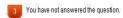
If for any technical reason your Examination stops, or you are logged out, the countdown timer will stop and the timer will resume from the time where it stopped, as soon as your Examination starts again.

Even if you are shifted to a buffer computer, the count down timer will resume similarly from the time you stopped the Examination.

You need not worry about losing time should the Examination stop due to technical reasons. You can be reassured that the countdown timer will function only when the Examination is in progress.


- 1. Total duration of examination is 3:30 hrs. Test Duration 210 minutes
- The clock will be set at the server. The countdown timer in the top right corner of screen will display the remaining time available for you to complete the examination.
   When the timer reaches zero, the examination will end by itself. You will not be required to end or submit your examination.
- 3. For any reason the examination stop (eg. Logged out of computer, technical failure etc.) the clock will stop. The count down will start after on resuming the examination. Therefore you will not loose any time for such reasons
- 4. The Question Palette displayed on the right side of screen will show the status of each question using one of the following symbols:











The Marked for Review status for a question simply indicates that you would like to look at that question again. If a question is answered and Marked for Review, your answer for that question will NOT be considered in the evaluation.

#### Navigating to a Question:

- 6. To answer a question, do the following:
  - 1. Click on the question number in the Question Palette at the right of your screen to go to that numbered question directly. Note that using this option does NOT save your answer to the current question.
  - 2. Click on Save & Next to save your answer for the current question and then go to the next question. If you do not "Save & Next" the answer will not saved and the question will be marked as 'Not Answered'.
  - 2 Clinton Mault for Davier & North moder

Next >>

Your photograph appears here during Exam

#### AIIMS MBBS 2015 Shift 1

The Marked for Review status for a question simply indicates that you would like to look at that question again. If a question is answered and Marked for Review, your answer for that question will NOT be considered in the evaluation.

#### Navigating to a Question:

- 6. To answer a question, do the following:
  - 1. Click on the question number in the Question Palette at the right of your screen to go to that numbered question directly. Note that using this option does NOT save your answer to the current question.
  - 2. Click on Save & Next to save your answer for the current question and then go to the next question. If you do not "Save & Next" the answer will not saved and the question will be marked as 'Not Answered'
  - 3. Click on Mark for Review & Next to mark your question for review, and then go to the next question.
- 7. You can view all the questions by clicking on the Question Paper button. Note that the options for multiple choice type questions will not be shown.

#### Answering a Question:

- 8. Procedure for answering a multiple choice type question:
  - 1. To select your answer, click on the button of one of the options
  - 2. To deselect your chosen answer, click on the button of the chosen option again or click on the Clear Response button
  - 3. To change your chosen answer, click on the button of another option
  - 4. To save your answer, you MUST click on the Save & Next button
  - 5. To mark the question for review, click on the Mark for Review & Next button. If an answer is selected for a question that is Marked for Review, the answer will NOT be considered in the final evaluation.
- 9. To change your answer to a question that has already been answered, first select that question for answering and then follow the procedure for answering that type of
- 10. Note that ONLY Questions for which answers are saved after answering will be considered for evaluation.

#### Navigating through sections:

- 11. Sections in this question paper are displayed on the top bar of the screen. Questions in a section can be viewed by clicking on the section name. The section you are currently viewing is highlighted.
- 12. After clicking the Save & Next button on the last question for a section, you will automatically be taken to the first question of the next section.
- 13. You can move the mouse cursor over the section names to view the status of the questions for that section.
- 14. You can shuffle between sections and questions anytime during the examination as per your convenience.



48

Read Instructions and familiarize with the procedures

#### AIIMS MBBS 2015 Shift 1

- 1. This is a Mock test. "Mock test is meant to create awareness about the test delivery system, contents, timing & instructions. It is just for sample only, actual instructions and other content will be different on the day of examination. Please Read the instructions carefully before start the examination."
- 2. The Question paper displayed is only for practice purposes. Under no circumstances it should be presumed as a sample paper.
- Pen, Pencil, Cell phones, pagers, calculators, Pen Drives, Tablets or any electronic devices are strictly prohibited. Please make arrangements for their custody as no arrangements have been made at the centers for their custody.
- 4. If any electronic device is found with the candidate even if it is switch off, it will be considered as use of unfair means and improper conduct and failure to comply with the instructions will entail expulsion/ cancellation of candidature including appropriate legal action.
- 5. Follow the instruction given on screen before/after online exam.
- 6. Use of keyboard during the exam is strictly prohibited. Wherever use of keyboard is needed a virtual keyboard will appear on screen automatically.
- 7. Always maintain peace, discipline and silence during the examination process.
- 8. AIIMS reserves all rights to verify identity and genuineness of each candidate by taking thumb impression and photograph of the candidate or by any other means.
- 9 Candidate cannot leave before completion of exam.

#### < Previous

Il have read and understood the instructions. All Computer Hardwares allotted to me are in proper working condition. I agree that I am not carrying any prohibited gadget like mobile phone etc. / any prohibited material with me into the exam hall. I agree that in case of not adhering to the instructions, I will be disqualified from taking the exam.

I am ready to begin

Version : 14.00.02

#### AIIMS MBBS 2015 Shift 1

and other content will be different on the day of examination. Please Read the instructions carefully before start the examination."

- 2. The Question paper displayed is only for practice purposes. Under no circumstances it should be presumed as a sample paper.
- Pen, Pencil, Cell phones, pagers, calculators, Pen Drives, Tablets or any electronic devices are strictly prohibited. Please make arrangements for their custody as no arrangements have been made at the centers for their custody.
- 4. If any electronic device is found with the candidate even if it is switch off, it will be considered as use of unfair means and improper conduct and failure to comply with the instructions will entail expulsion/cancellation of candidature including appropriate legal action.
- 5. Follow the instruction given on screen before/after online exam.
- 6. Use of keyboard during the exam is strictly prohibited. Wherever use of keyboard is needed a virtual keyboard will appear on screen automatically.
- 7. Always maintain peace, discipline and silence during the examination process.
- 8. AIIMS reserves all rights to verify identity and genuineness of each candidate by taking thumb impression and photograph of the candidate or by any other means.
- 9. Candidate cannot leave before completion of exam.

#### AllMS wishes you all the best for the Examination!

<< Previous

[Visit | I have read and understood the instructions. All Computer Hardwares allotted to me are in proper working condition. I agree that I am not carrying any prohibited gadget like mobile phone etc. / any prohibited material with me into the exam hall. I agree that in case of not adhering to the instructions, I will be disqualified from taking the exam.

I am ready to begin

Version : 14.00.0

## Read Instructions and familiarize with the procedures



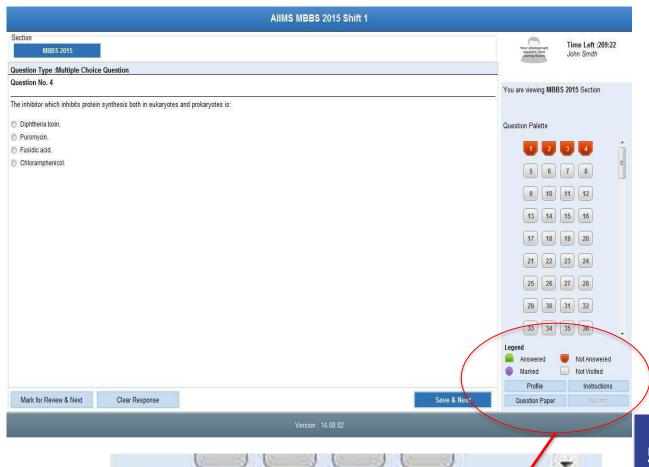


# A5.4 COLOURED CODED SCHEME REGARDING STATUS OF VISITED AND ANSWERED QUESTIONS

- 1 You have not visited the question yet.
- You have not answered the question.
- You have answered the question.
  - You have NOT answered the question, but have marked the question for review.
  - You have answered the question, but marked it for review.

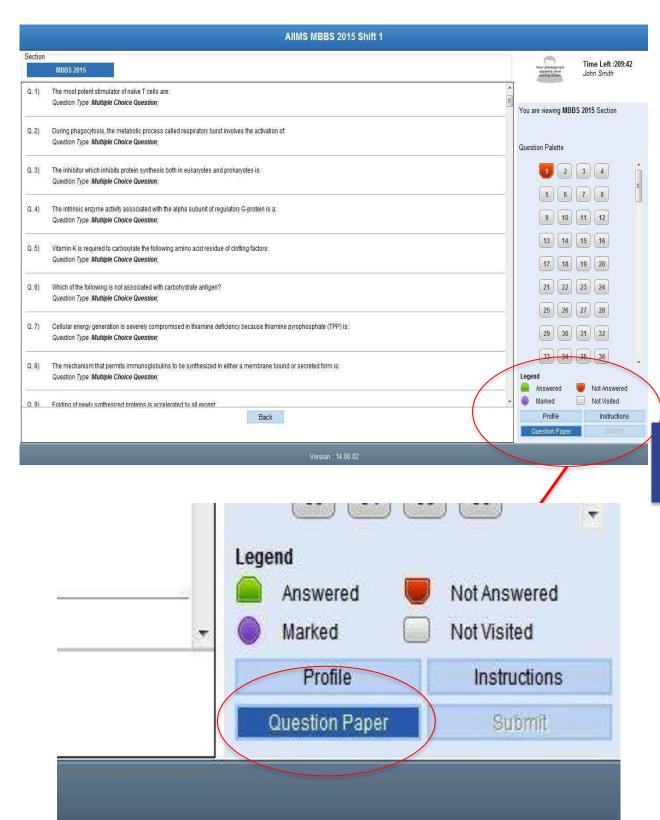
In case you have marked a question for "Review" it means you have NOT submitted your final answer for that question but would like to visit the question, perhaps, later and finalize the answer.

QUESTIONS MARKED FOR REVIEW SHALL BE TREATED AS AN UNANSWERED QUESTION AND NO MARKS SHALL BE AWARDED NOR DEDUCTED

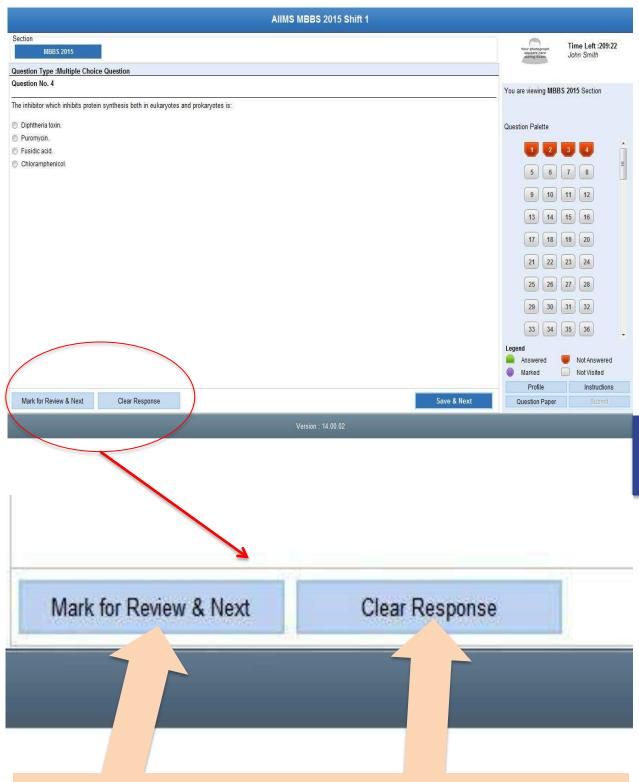




Default view is one question with options per screen. In case you want to see all questions click on "Question Paper" You may also visit your Profile or Instructions at any time.

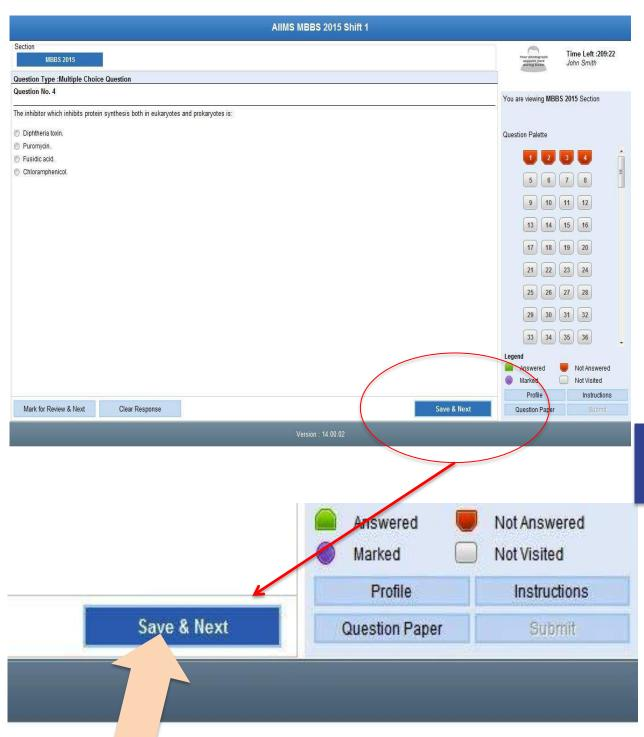


"Question Paper" view
Please note that Questions can be answered in the
default view only and not in the "Question Paper View".



You may mark for Review (with the intention of visiting the question later) or clear the Response or answer.

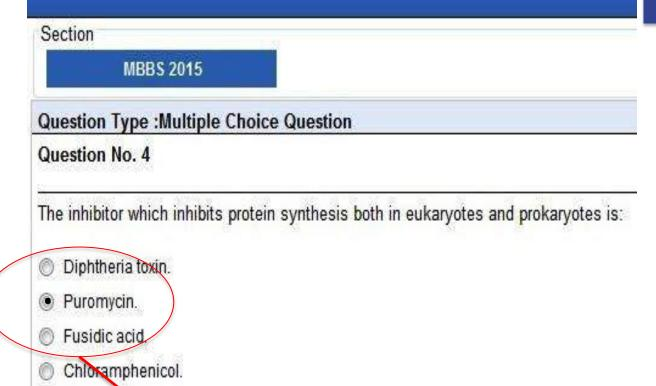
Please note that Questions marked for Review will be treated as unanswered and NO MARKS shall be awarded or deducted



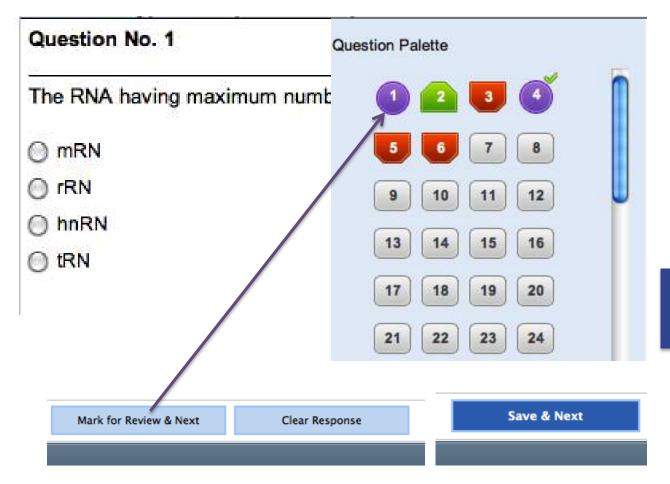
Save your responses.

Please note that responses saved as "Review" shall not be marked.

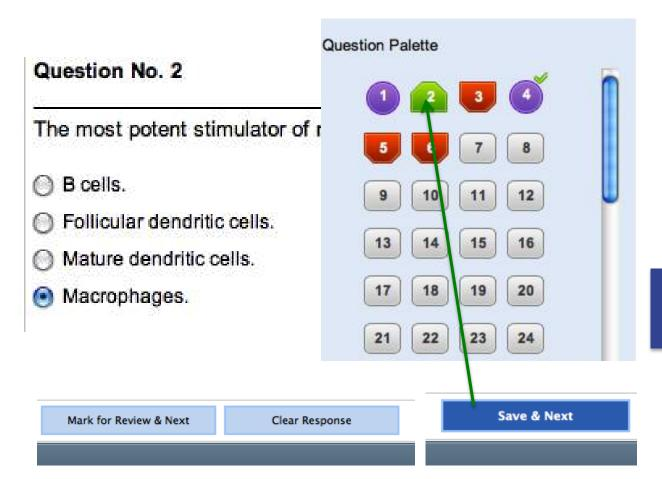
| AIIMS MBBS 2015 S   | Shift 1                                 |
|---|---|
| Section MBBS 2015   | Time Left :209                          |
| Question Type :Multiple Choice Question   |   |
| Question No. 4  | You are viewing MBBS 2015 Section       |
| The inhibitor which inhibits protein synthesis soth in eukaryotes and prokaryotes is: |   |
| Diphtheria toxin.   | Question Palette                        |
| © Puromycin.  |   |
| Susidic acid.   | 1 2 3 4                                 |
| Chloramphenicol.  | 5 6 7 8                                 |
|   | 9 10 11 12                              |
|   | 13 14 15 16                             |
|   | 17 18 19 20                             |
|   | 21 22 23 24                             |
|   | 25 26 27 28                             |
|   | 29 30 31 32                             |
|   | 33 34 35 36                             |
|   | Legend                                  |
|   | Answered Not Answere Marked Not Visited |
|   | Profile Instruction                     |
| Mark for Review & Next Clear Response   | Save & Next Question Paper Submit       |



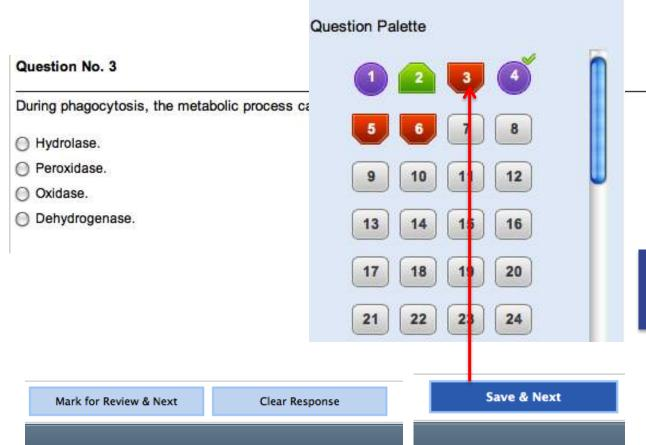
Answer using the Radio-buttons and check status on the palette at the right .



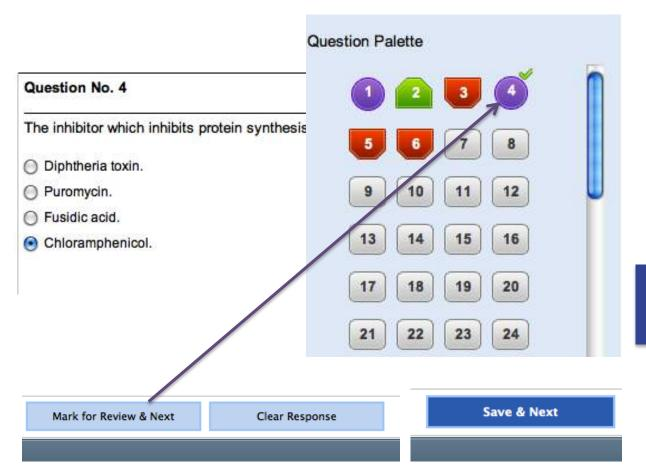
Question NOT answered
Marked for Review
Question considered as unanswered during evaluation



Question answered
Saved
Response will be evaluated and marked



- Question NOT answered
- Question considered as unanswered during evaluation



- Question answered
- Marked for Review
- Question considered as unanswered during evaluation

**District Magistrate/Competent Authority Seal** 

#### PROFORMA FOR OTHER BACKWARD CLASS (OBC) CERTIFICATE

(Certificate to be Produced by other Backward Classes applying for Admission to Central Educational Institutions (CEIs),
Under The Government of India)

| This   | is to certify that Shri /Smt./Kum                                    |                                      | Son/Daughter of                               |                 |
|--------|--|--------------------------------------|---|-----------------|
| Shri/  | /Smt   | of Village/Town                      | District/Division                             | in the          |
|        |  | State belongs to the                 | Community which is reco                       | ognized as a    |
| back   | ward class under:  |                                      |   |                 |
| (i)    | Resolution No. 12011/68/93-BCC dated 13/09/93.                       | (C) dated 10/09/93 published in the  | Gazette of India Extraordinary part I Sect    | tion I No. 186  |
| (ii)   | Resolution No. 12011/9/94-BCC d<br>Section I No. 163 dated 20/10/94. | ated 19/10/94-BCC dated 19/10/94     | published in the Gazette of India Extraord    | linary part I   |
| (iii)  | Resolution No. 12011/7/95-BCC d 25/05/95.                            | ated 24/05/95 published in the Gaz   | zette of India Extraordinary part I Section I | dated           |
| (iv)   | Resolution No. 12011/96/94-BCC                                       | dated 09/03/96.                      |   |                 |
| (v)    | Resolution No. 12011/44/94-BCC 11/12/96.                             | dated 06/12/96 published in the Ga   | azette of India Extraordinary part I Section  | l No. 210 dated |
| (vi)   | Resolution No. 12011/13/97-BCC                                       | dated 03/12/97.                      |   |                 |
| (vii)  | Resolution No. 12011/99/94-BCC                                       | dated 11/12/97.                      |   |                 |
| (viii) | Resolution No. 12011/68/98-BCC                                       | dated 27/10/99.                      |   |                 |
| (ix)   | Resolution No. 12011/88/99-BCC dated 06/12/99.                       | dated 06/12/99 published in the Ga   | azette of India Extraordinary Part I Section  | I No. 270       |
| (x)    | Resolution No. 12011/36/99-BCC dated 04/04/2000.                     | dated 04/04/2000 published in the    | Gazette of India Extraordinary Part I Section | on I No. 71     |
| (xi)   | Resolution No. 12011/44/99-BCC dated 21/09/2000.                     | dated 21/09/2000 published in the    | Gazette of India Extraordinary Part I Section | on 1 No. 210    |
| (xii)  | Resolution No. 12015/09/2000-BC                                      | C dated 06/09/2001.                  |   |                 |
| (xiii) | Resolution No. 12011/01/2001-BC                                      | C dated 19/06/2003.                  |   |                 |
| (xiv)  | Resolution No. 12011/04/2002-BC                                      | C dated 13/01/2004.                  |   |                 |
| (xv)   | Resolution No. 12011/09/2004-BC                                      | C dated 16/01/2006 published in the  | ne Gazette of India Extraordinary Part I Se   | ction I No. 210 |
|        | dated 16/01/2006.  |                                      |   |                 |
| Shri/  | /Smt./Kum.   | and/or his family ordinarily         | reside(s) in the                              |                 |
|        | rict/Division of   |                                      | ( )   |                 |
|        |  |                                      | Creamy Layer) mentioned in Column 3 of t      | the Scheduled   |
|        |  |                                      | 36012/22/93-Éstt. (SCT ) dated 08/09/93 v     |                 |
| mod    | ified vide OM No. 36033/3/2004 Est                                   | t. (Res.) dated 09/03/2004 or the la | atest notification of the Government of India | a.              |
| Date   | ed:  |                                      |   |                 |

#### NOTE:

- a. The Term Ordinarily used here will have the same meaning as in Section 20 of the Representation of the People Act, 1950.
- b. The authorities competent to issue Caste Certificates are indicated below:
  - i. District Magistrate/Additional Magistrate/Collector/Deputy Commissioner/Additional Deputy Commissioner/Deputy Collector/Ist Class Stipendiary Magistrate/Sub-Divisional Magistrate/ Taluka Magistrate/Executive Magistrate/Extra Assistant Commissioner (not below the rank of 1st Class Stipendiary Magistrate.)
  - ii. Chief Presidency Magistrate/Additional Chief Presidency Magistrate/Presidency Magistrate.
  - iii. Revenue Officer not below the rank of Tehsildar.
  - iv. Sub-Divisional Officer of the area where the candidate and/or his family resides.

#### FORM OF SC/ST CERTIFICATE PRESCRIBED

Form of certificate as prescribed in M.H.A., O.M., No. 42/21/49-N.G.S. dated the 28.1.1952, as revised in Dept. of Per-& A.R. letter No. 36012/6/76-Est. (S.CT), dated the 29.10.1977, to be produced by candidate belonging to a Scheduled Caste or a Scheduled Tribe in support of his/her claim.

#### CASTE CERTIFICATE

| This is to certify that Shri/Smt./Kum.* |                     | son/daug | hter*of         | of          |
|---|---------------------|----------|-----------------|-------------|
| village/town*in d                       | listrict/Division * | of the   | State/Union     | Territory*  |
| belongs to th                           | neCaste/Tribe       | which is | recognised as a | a Scheduled |
| Caste/Scheduled Tribe* under:           |                     |          |                 |             |

- The Constitution (Scheduled Caste) Order, 1950
- The Constitution (Scheduled Tribe) Order, 1950
- The Constitution (Scheduled Caste) (Union Territories) Order, 1951
- The Constitution (Scheduled Tribe) (Union Territories) Order, 1951

% 1. (as amended by the Scheduled Caste and Scheduled Tribes Lists (Modification) Order, 1956, the Bombay Reorganization Act, 1960, the Punjab Re-organization Act, 1966, the State of Himachal Pradesh Act, 1970 the North Eastern Areas (Re-organization) Act, 1971 and the Scheduled Castes and Scheduled Tribes Orders, (Amendment) Act, 1976). The Constitution (Jammu and Kashmir) Scheduled Caste Order, 1956.

- The Constitution (Andaman and Nicobar Islands) Scheduled Tribes Order, 1959.
- The Constitution (Dadra and Nagar Haveli) Scheduled Caste Order, 1962.
- The Constitution (Dadra and Nagar Haveli) Scheduled Tribes Order, 1962.
- The Constitution (Pondichery) Scheduled Caste Order, 1964
- The Constitution (Uttar Pradesh) (Scheduled Tribes) Order, 1967
- The Constitution (Goa, Daman & Diu) Scheduled Caste Order, 1968.
- The Constitution (Goa, Daman & Diu) Scheduled Tribes Order, 1968.
- The Constitution (Nagaland) Scheduled Tribes Order, 1970.
- The Constitution (Sikkim) Scheduled Caste Order, 1978.
- The Constitution (Sikkim) Scheduled Tribes Order, 1978.

% 2. Applicable in the case of Scheduled Caste/Schedule Tribe persons who have migrated from one State/ Union Territory Administration:

| This certificate is issued on the basis of the Scheduled Caste/Scheduled Tribe Certificate issued to Shri / |
|---|
| Smt *   |
| District/Division* of the State/Union Territory* who belongs to thecaste/tribe which is                     |
| recognised as a Scheduled Caste/Scheduled Tribe* in the State/Union Territory* issued by the (name          |
| of prescribed authority) vide their Nodate % 3. Shri */Smt. */Kum* and/or his/her*                          |
| family ordinary reside(s) in village/town* of the State/Union Territory of                                  |
| Signature   |
|   |

\*\*Designation.....

(With seal of Office)

| Pleas | e dele | te the | words | which | are not | appli | cable. |
|-------|--------|--------|-------|-------|---------|-------|--------|

Pleas e quiote specific Presidential Order.

Place .....

Date .....

- % Delete the paragraph which is not applicable.
- \*\* Should be signed by the Authorities empowered to issue Scheduled Caste/Scheduled Tribe certificates as specified above.

State/Union Territory

### <u> Note:-</u>

• The information will appear in the website strictly as per time schedule laid down in the Prospectus. Telephonic queries / written requests prior to the scheduled date mentioned in the Prospectus regarding receipt of application, acceptance, hoisting of Admit Cards etc. will not be entertained.

### For enquiries relating to Entrance Examination please contact:

Assistant Controller (Exams)

Examination Section

All India Institute of Medical Sciences (AIIMS)

Ansari Nagar, New Delhi -110 608

Tel: 26589900, 26588500 Extn. 4499, 6421, 6422 Fax: 011 2658 8789

www.aiimsexams.org