





# SHRESHTA (Residential Education for Students in High Schools in Targeted Areas) - 2024



# Information Bulletin SHRESHTA (NETS) 2024

https://exams.nta.ac.in/SHRESHTA/

http://shreshta.ntaonline.in/

### Contents

IMPORT	ANT INFORMATION AT A GLANCE	2
СНАРТЕ	R 1: INTRODUCTION	6
1.1.	About National Testing Agency (NTA)	6
1.2.	About Ministry of Social Justice and Empowerment	6
1.3.	About SHRESHTA (NETS)	7
СНАРТЕ	R-2: SHRESHTA NATIONAL ENTRANCE TEST (NETS) - 2024	8
2.1.	About SHRESHTA (NETS) - 2024	8
СНАРТЕ	R 3: EXAMINATION SCHEME	9
3.1.	Mode of Examination	9
3.2.	Pattern of Examination	9
3.3.	Medium of Question Paper	9
Hindi a	nd English	9
3.4.	Syllabus of Examination	9
СНАРТЕ	R 4: ELIGIBILITY AND QUALIFICATIONS	10
СНАРТЕ	R 5: CHOICE OF CITIES	11
СНАРТЕ	R 6: PARTICULARS TO BE FILLED IN THE ONLINE APPLICATION FORM	12
Step 1:	Registration Page:	12
Step 2:	Fill in the complete Application Form	12
Choice	of Examination Cities:	12
Step 3:	Upload Scanned Photograph and Signature	13
Candid	ate's Photograph: to be uploaded.	13
Candid	ate's Signature: to be uploaded.	13
Candid	ate's Category Certificate/Undertaking: to be uploaded.	13
Categor	ry Income Certificate: to be uploaded.	13
СНАРТЕ	R 7: ADMIT CARD	14
СНАРТЕ	R 8: IMPORTANT INSTRUCTIONS FOR THE CANDIDATES	15
СНАРТЕ	R 9: UNFAIR MEANS PRACTICES AND BREACH OF EXAMINATION RULES	17
9.1.	Definition	17
9.2.	Punishment for using unfair means practices	17
9.3.	Cancellation of Result	18
СНАРТЕ	R 10: SHRESHTA (NETS) NTA SCORE	19
10.1.	SHRESHTA (NETS) NTA Score	19
10.2.	Re-Evaluation/Re-Checking of Result	19
СНАРТЕ	R 11: ADMISSION	20
СНАРТЕ	R 12: MISCELLANEOUS	21
12.1.	Correspondence with NTA	21
12.2.	Weeding Out Rules	21
12.3.	Legal Jurisdiction	21
Appendi	x-I: List of Examination Cities	22

#### IMPORTANT INFORMATION AT A GLANCE

(Please refer to Information Bulletin for details)

#### **Important Dates:**

EVENTS	DATES
SHRESHTA (NETS) 2024	
Online Submission of Application Form	12 <sup>th</sup> March 2024 to 04 <sup>th</sup> April 2024
Correction Window	06 <sup>th</sup> April 2024 to 08 <sup>th</sup> April 2024
Downloading of Admit Cards from NTA	12th May 2024
website	12 May 2024
Date of Examination	24 <sup>th</sup> May 2024
Timing of Examination	02.00 PM to 05.00 PM (3 Hours Paper)
Duration of Examination	03 Hours (180 minutes)
Declaration of Result	With in 04 to 06 weeks after exam

<sup>&</sup>quot;Candidates are requested to fill in the Application Form carefully. No corrections will be permitted once the correction period is over."

Note: Multiple Application Forms submitted by a candidate will not be accepted at any cost.

- 1. The Confirmation Page of the online Application Form will be generated only after successful filling of the application.
- 2. Candidates must read carefully the Instructions (including how to fill up the Application Form online) given in the Information Bulletin available on the NTA Website. Candidates not complying with the instructions shall be summarily disqualified.
- 3. Candidates can apply for **SHRESHTA** (**NETS**) **2024 through the** "**Online**" **mode only**. The Application Form **in any other mode will not be accepted**.
- 4. Submission of Application Form could be made by the candidate online through the NTA website: <a href="https://exams.nta.ac.in/SHRESHTA/">https://exams.nta.ac.in/SHRESHTA/</a>, <a href="https://exams.nta.ac.in/SHRESHTA/">http://shreshta.ntaonline.in/</a>.
- 5. **Instructions for filling Online** Application Form:
  - Download Information Bulletin. Read these carefully to ensure your eligibility.
  - \* Follow the steps given below to Apply Online:

#### **Step 1: Registration Form:**

Register for the Online Application Form and note down the system-generated Application Number. The candidate should supply the required details while filling the Online Application Form and is also required to create PASSWORD and choose Security Question and enter his/her Answer. After successful submission of the

personal details, an Application number will be generated and it will be used to complete the remaining Steps of the Application Form and will also be required for all future reference/correspondence.

#### **Step 2: Application Form:**

The Candidates can log in with the system-generated Application Number and precreated Password for completing the Application Form including filling up of personal details, applying for the Class, choosing the Examination Cities, providing the details of Educational Qualifications.

#### **Step 3: Upload Scanned Images of following:**

Upload the scanned photograph and signature in the prescribed format and size.

- i. The recent photograph should be either in colour or black & white with 80% face (without mask) visible including ears against a white background.
- ii. Scanned photograph and signature should be in JPG/JPEG format (clearly legible).
- iii. Scanned Category Certificate/Undertaking should be in PDF format (clearly legible).
- iv. Scanned Income Certificate should be in PDF format (clearly legible).
- v. The size of the scanned photograph should be between **10 kb to 200 kb** (clearly legible).
- vi. The size of the scanned signature should be between **4 kb to 30 kb** (clearly legible)
- vii. The size of the scanned Category Certificate/Undertaking should be between **50 kb** to **300 kb** (clearly legible).
- viii. The size of the scanned Category Certificate/Undertaking should be between **50 kb** to **300 kb** (clearly legible).

[Note: The Candidate has to upload only his/her own photograph and signature as mentioned above (and not of anybody else) in a correct/proper manner, as the facility forcorrection will not be given after the mentioned correction period. In case, it is found at any time in the future that the Candidate has used/uploaded the photograph and signature of someone else in his/her Application Form/Admit Card, or he/she has tampered his/her Admit Card/Result/Scorecard, these acts of the candidate shall be treated as Unfair Means (UFM) Practices and he/she shall be proceeded with the actions as contemplated under the provisions of the Information Bulletin relating to Unfair Means Practices.]

Please check your photograph and signature before submission of the Application Form. In case the photograph or signature is blurred or not visible to identify the identity of the candidate then, the application will be rejected and no option for correction or revision will be permitted.

- ❖ Download, save and print a copy of the Confirmation Page of the Application Form (which would be downloadable after completion of the application for future reference).
- ❖ All Steps can be done together or at separate timings.

- 6. Candidates shall ensure that the information entered by them in their respective online Application Form is correct.
- 7. All candidates must ensure that they have provided the correct e-mail address and mobile number.
- 8. Information provided by the candidates in their respective online Application Forms, like, the name of the candidate, contact details, address details, educational qualification details, date of birth, choice of exam cities, etc. will be treated as final. **Any request for change in such particulars will not be considered by NTA under any circumstances.**
- 9. *NTA does not* edit/modify/alter any information entered by the candidates after completion of the application process under any circumstances. Any request for change in information thereafter will not be entertained. Therefore, candidates are advised to exercise utmost caution before filling up the correct details in the Application Form.
- 10. NTA disclaims any liability that may arise to a candidate(s) due to incorrect information provided by him/her in his/her online Application Form.
- 11. Candidates must ensure that their email address and mobile number to be registered in their online Application Form are their own, as relevant/important information/communication will be sent by NTA through e-mail on the registered mail address and/or through SMS on the registered mobile number only. NTA shall not be responsible for any non-communication / miscommunication with a candidate in the email address or mobile number given by him/her other than his/her own.

Candidates are advised to visit the NTA Website and check their e-mails regularly for the latest updates.

12. Candidates shall appear at their own cost at the Examination Centre on the date, shift, and timeindicated on their Admit Cards issued by the NTA in due course through its Website.

#### Note:

- i. The final submission of the Online Application Form will remain incomplete if all the steps are not complete. Such forms will stand rejected and no correspondence on this account will be entertained.
- ii. The entire application process for SHRESHTA (NETS) 2024 is online, including uploading of photograph and signature and printing of Confirmation Page, Admit Card, etc. Therefore, candidates are not required to send/submit any document(s) including ConfirmationPage to NTA through Post/ Fax/WhatsApp/Email/by Hand.
- iii. Usage of Data and Information: NTA/Government of India can use the data provided by the End Users (test taker in this case) for the internal purpose(s) including training, research and development, analysis, and other permissible purposes (s). However, this information is not foruse by any third party or private agency for any other use.
- iv. Candidates are advised to fill only one Application Form and to take utmost care while filling out the mobile number and e-mail address. Candidates are also advised to use

the mobile number and email address that are accessible to them such as of their parent/guardian.

#### Note:

- 1. All Candidates shall ensure that the information (like his/her name, mother's name, father's name, gender, date of birth, mobile number, e-mail address, photograph and signature, choice of cities for exam Centre, etc.) provided by them in their online Application Form is correct and of their own. Candidates are advised to exercise the utmost care in filling up correct details in the Online Application Form. Any request for change in the particulars and uploaded scanned images at any stage will not be considered by NTA once the correction period is over under any circumstances. NTA will not entertain the corrections sent by the candidate through Post/Fax/WhatsApp/E-mail/by Hand.
- 2. In case it is found at any time in the future that the Candidate has used/uploaded the photograph and signature of someone else in his/her Application Form/Admit Card or he/she has tampered with his/her Admit Card/result, it would be treated as Unfair Means (UFM) Practices on his/her part and the actions will be taken under the provisions of Unfair Means Practices, as detailed in the Information Bulletin.
- 3. Candidates are NOT allowed to carry Instruments, Geometry or Pencil box, Handbag, Purse, any kind of Paper/ Stationery/ Textual material (printed or written material), Eatables and Water (loose or packed), Mobile Phone/ Earphone/ Microphone/ Pager, Calculator, DocuPen, Slide Rules, Log Tables, Camera, Tape Recorder, Electronic Watches with facilities of calculator, any metallic item or electronic gadgets/ devices in the Examination Hall/Room.

#### **CHAPTER 1: INTRODUCTION**

#### 1.1. About National Testing Agency (NTA)

The Ministry of Education (MoE), Government of India (GoI) has established the National Testing Agency (NTA) as an independent, autonomous, and self-sustained premier testing organization under the Societies Registration Act (1860) for conducting efficient, transparent, and international standardized tests in order to assess the competency of candidates for admission to premier higher education institutions witha mission to improve equity and quality in education by developing and administering research-based valid, reliable, efficient, transparent, fair and international level assessments.

NTA has created a system that is promoting teaching (by teachers), learning (by students), and assessment(by parents and institutions). NTA strongly believes in the quality, efficiency, effectiveness, equity, and security of assessments. To practice these values, NTA is constantly engaging with its stakeholders, viz. students, parents, teachers, experts, and partner institutions.

- 1. To conduct efficient, transparent, and international standardized tests in order to assess the competency of candidates for admission.
- 2. To undertake research on educational, professional, and testing systems to identify gaps in theknowledge systems and take steps for bridging them.
- 3. To produce and disseminate information and research on education and professional developmentstandards.

#### 1.2. About Ministry of Social Justice and Empowerment

In the year 1985-86, the erstwhile Ministry of Welfare was bifurcated into the Department of Women and Child Development and the Department of Welfare. Simultaneously, the Scheduled Castes Development Division, Tribal Development Division and the Minorities and Backward Classes Welfare Division were moved from the Ministry of Home Affairs and also the Wakf Division from the Ministry of Law to form the then Ministry of Welfare.

Subsequently, the name of the Ministry was changed to the Ministry of Social Justice & Empowerment in May, 1998.

The Department of Social Justice and Empowerment (Samajik Nyaya and Adhikarita Vibhag) had created under the Ministry of Social Justice & Empowerment vide notification dated 12.5.2012.

The Department of Social Justice and Empowerment under Ministry of Social Justice and Empowerment Government of India has entrusted the responsibility of conducting the SHRESHTA (NETS) Entrance Examination to NTA.

#### 1.3. About SHRESHTA (NETS)

The government has approved a new scheme named **SHRESHTA** (**Residential Education for Students in High Schools in Targeted Areas**) for the purpose of providing seats for the meritorious SC boys and girls in the best private residential schools in the country. Every year, it is expected that about (3000) students would be selected for admission in Class 9 and Class 11 under the scheme.

The objective of the Scheme for Residential Education for Students in High Schools in Targeted Areas (SHRESHTA) is as follows:

- To enhance the reach of the development initiative of the government.
- To fill the gap in service-deprived Scheduled Castes (SCs) dominant areas in the sector of education by collaborating with voluntary organizations.
- To provide an environment for socio-economic upliftment and overall development of the Scheduled Castes (SCs).
- To provide access to high-quality education to bright Scheduled Caste (SC) students so that they can secure future opportunities.



#### CHAPTER-2: SHRESHTA NATIONAL ENTRANCE TEST (NETS) - 2024

#### 2.1. About SHRESHTA (NETS) - 2024

The SHRESHTA (NETS) – 2024 (NETS) comprises of one paper having four sections of Mathematics, Science and Social Science, General Awareness/Knowledge. The **Paper** is conducted for admission in best private residential schools in the country under Residential Education for students in High Schools in targeted areas.

The paper will be based on NCERT syllabus of class VIII for admission in class IX and class X syllabus for admission in class XI.

The SHRESHTA (NETS) 2024 will be conducted for admissions in classes 9th and 11th only for SC candidates whose parental annual income is upto Rs. 2.5 lacs.

#### **CHAPTER 3: EXAMINATION SCHEME**

#### 3.1. Mode of Examination

SHRESHTA (NETS) 2024 will be conducted in pen and paper mode (offline).

#### 3.2. Pattern of Examination

	Subject	No. of
		Questions
Subject wise distribution of	Mathematics	30
Questions, Total Number of	Science	20
<b>Questions and Marks</b>	Social Science	25
	General Awareness/Knowledge	25

	Correct Answer or the Most	Four marks	
Marking Scheme for	Appropriate Answer	(+4)	
MCQs Incorrect Answer		No mode (0)	
	Unanswered	No mark (0)	
	1. Older in Age		
Method of resolving ties	2. Application Number in ascending	ļ	
	order		

#### 3.3. Medium of Question Paper

Hindi and English

Note: In case of any ambiguity in translation of any question, English version shall be treated as final.

#### 3.4. Syllabus of Examination

NCERT Syllabus of Class  $8^{th}$  for admission in class  $9^{th}$  and NCERT Syllabus of Class  $10^{th}$  for admission in class  $11^{th}$ 

#### **CHAPTER 4: ELIGIBILITY AND QUALIFICATIONS**

- **4.1** Student belonging to scheduled castes, studying in class 8<sup>th</sup> and 10<sup>th</sup> in the current academic year (2023-24).
- **4.2** Parent's annual income is upto Rs. 2.5 lacs.
- **4.3** Candidate opting for class IX should be born between 01-04-2008 to 31-03-2012 (i.e. 16 to 12 years of age as on 31.03.2024)
- **4.4** Candidate opting for class XI should be born between 01-04-2006 to 31-03-2010 (i.e. 18 to 14 years of age as on 31.03.2024)

#### **CHAPTER 5: CHOICE OF CITIES**

The Cities where the SHRESHTA (NETS) - 2024 will be conducted are given in **Appendix- I**. While applying, candidates have to **select any four cities of their choice**. The efforts will be made to allot the city of examination to the candidates in order of choice opted by them in their online Application Form. **However, due to administrative/logistic reasons, a different city can be allotted.** 

Note: NTA reserves the right to change any of the above mentioned Cities that may have been opted by any candidate in his/ her Online Application Form, at a later stage due to administrative or logistic reasons and may allot a City to him/her other than from his/ her choices of Cities, given in the Online Application Form.

## CHAPTER 6: PARTICULARS TO BE FILLED IN THE ONLINE APPLICATION FORM

- 1. Candidates must read carefully the Instructions (including how to fill up the Application Form online) given in the Information Bulletin available on the NTA Website.
- 2. Candidates can apply for SHRESHTA (NETS) 2024 through the "Online" mode only.
- 3. Keep all required information such as scanned documents of photographs, signature, complete name and address of the school.

#### **Step 1: Registration Page:**

- i. Candidate's Name/ Mother's Name/ Father's Name as in the school records. Date of Birth in dd/mm/yyyy format as recorded in date of birth certificate/school records.
- ii. Mobile Number and e-mail Address: Candidates must provide mobile number and email address (Own or Parent/Guardian).
- iii. Provide complete postal address with PIN Code (Correspondence and Permanent address) for further correspondence.

#### **Step 2: Fill in the complete Application Form**

The application particulars entered in Step-I can be edited before final submission of the Application Form

#### **Choice of Examination Cities:**

The candidate should select any four cities of their choice for examination of SHRESHTA (NETS) given at Appendix I.

Allotment of Centre is made by computer and there is no human intervention.

Choices once exercised will not be changed under any circumstances.

#### Note:

- Candidates are advised to verify the correctness of the information provided by them by previewing the online application form before pressing submit button. If required candidates may edit their application form before submission.
- Only one application should be submitted by a candidate.
- Once finally submitted, details filled in certain specific fields may be changed only during correction window. After that no communication in this regard will be entertained.
- Registration will be treated as complete when the application is submitted.

#### Step 3: Upload Scanned Photograph and Signature

#### Candidate's Photograph: to be uploaded.

- Passport size Photograph (size: 10 kb to 200 kb) in JPG or JPEG format.
- Spectacles are allowed only if being used regularly.
- Polaroid and Computer-generated photos are not acceptable.
- Application without photographs shall be rejected.

#### Candidate's Signature: to be uploaded.

- The candidate should put his/ her full signature in running handwriting [not in capital letter] on white paper with Black Ink pen and scan for uploading.
- File size must be between 4 kb to 30 kb in JPG or JPEG format.
- Online Application Forms without uploaded signatures will be rejected.

#### Candidate's Category Certificate/Undertaking: to be uploaded.

- The candidate should upload his Category Certificate/Undertaking.
- File size must be between 50 kb to 300 kb in pdf format.
- Online Application Forms without uploaded Category Certificate/Undertaking will be rejected.

#### **Category Income Certificate: to be uploaded.**

- The candidate should upload his Income Certificate. Uploading of Income certificate is optional. It can alternatively be shown at the time of document verification.
- File size must be between 50 kb to 300 kb in pdf format.

#### **CHAPTER 7: ADMIT CARD**

The e-Admit Card would be issued provisionally to the candidates through the NTA website: <a href="https://exams.nta.ac.in/SHRESHTA/">https://exams.nta.ac.in/SHRESHTA/</a>, <a href="https://shreshta.ntaonline.in/">http://shreshta.ntaonline.in/</a> subject to the fulfillment of the eligibility conditions.

The candidate has to download the Admit Card from the NTA website. The candidate will appear in the examination at the given Centre on the date and timing as indicated in his/her e-Admit Card.

No candidate will be allowed to appear at the examination Centre, otherthan that allotted to him/her in his/her Admit Card.

In case a candidate is unable to download his/her Admit Card from the website, he/she should approach the NTA Help Line Number: **011-40759000 between 10.00 am to 5.00 pm.** 

The candidates are advised to read the instructions on the Admit Card carefully and strictly follow them during the examination.

In case of any discrepancy in the particulars of the candidate or his/her photograph and signature shown in the e-Admit Card and Confirmation Page, the candidate may immediately approach the NTA Help Line between 10.00 am to 5.00 pm. In such a case, the candidate would appear in the examination with the already downloaded Admit Card. However, NTA will take necessary action to make corrections in the record later.

#### Note:

- a. The Candidates may please note that Admit Cards will not be sent by post.
- b. In no case, the duplicate Admit Card for SHRESHTA (NETS) 2024 would be issued at the Examination Centers.
- c. The candidates must not mutilate the Admit Card or change any entry made therein.
- d. Candidates are advised to preserve their Admit Cards in good condition for future reference.
- e. No Admit Card shall be issued to the candidates whose applications are found to be incomplete for any reasons (including indistinct/ doubtful photographs/unsigned Applications) or who do not fulfill the eligibility criteria for the examination.
- f. Issue of Admit Cards, however, shall not necessarily mean acceptance of eligibility which shall be further scrutinized at subsequent stages of the admission process.

#### **CHAPTER 8: IMPORTANT INSTRUCTIONS FOR THE CANDIDATES**

- 1. Candidates are advised to report at the Examination Center well in time i.e. 2 hours before commencement of the examination.
- 2. Candidates should take their seats immediately after the opening of the Examination Hall. If the candidates do not report in time due to any reason i.e. traffic jam, train/bus delay, etc, they are likely to miss some of the important instructions to be announced in the Examination Rooms/Halls. The NTA shall not be responsible for any delay.
- 3. The candidate must show, on-demand, the Admit Card downloaded/printed from the NTAwebsite for admission in the examination room/hall. The Test Centre Staff on duty is authorized to verify the identity of candidates and may take steps to verify and confirm the identity credentials. Candidates are requested to extend their full cooperation. A candidate who does not possess a valid Admit Card and authorized Photo ID shall not be permitted to take the examination under any circumstances by the Centre Superintendent.
- 4. A seat indicating Roll Number will be allotted to each candidate. Candidates should find and sit in their allocated seats only. In case a candidate ventures to change his/her seat and does not sit on the seat allotted to him/her could face cancellation of candidature. No plea would be entertained in this regard.
- 5. The candidate should ensure that the Question Paper provided is for admission in the applied class. In case, the class of the Question Paper is other than his/her opted class, the same may be brought to the notice of the Invigilator concerned.
- 6. The candidates may approach the Centre Superintendent/Invigilator in the room for any assistance, first aid emergency, or any other information during the course of the examination.
- 7. In case a candidate, furnishes false information, his/her candidature will be cancelled and his/her result will not be declared.
- 8. For those who are unable to appear on the scheduled date of test for any reason, re-test shall not be held by the NTA under any circumstances.

Note: Candidates shall appear at their own cost at the Centre on the date as indicated in their Admit Card issued by the NTA. Under no circumstances the choice of cities for the Centre and shift provided in the Admit Card shall be changed.

Candidates MUST bring the following documents on the day of examination at the Test Centre. Candidates who will not bring these will not be allowed to sit in the examination.

- a. Print copy of Admit Card along with Self Declaration (Undertaking) downloaded from the NTA Website (a clear printout on A4 size paper) duly filled in.
- b. One passport size photograph (same as uploaded on the Online Application Form) for pasting on the specific space in the Attendance Sheet at Centre during the examination.
- c. Any one of the authorized photo IDs (must be original, valid, and non-expired) School Identity Card/ Passport/ Aadhaar Card (With photograph)/E-Aadhaar with photograph/ Ration Card with photograph/ Bank Passbook with Photograph.
- d. A simple transparent Blue/Black Ball Point Pen

## CHAPTER 9: UNFAIR MEANS PRACTICES AND BREACH OF EXAMINATION RULES

#### 9.1. Definition

Unfair Means practice is an activity that allows a candidate to gain an unfair advantage over other candidates. It includes, but is not limited to:

- a) Being in possession of any item or article which has been prohibited or can be used for unfair practices including any stationery item, communication device, accessories, eatable items, ornaments, or any other material or information relevant or not relevant to the examination in the paper concerned;
- b) Using someone to write examination (impersonation) or preparing material for copying;
- c) Breaching examination rules or any direction issued by NTA in connection with SHRESHTA (NETS) 2024 examination;
- d) Assisting other candidates to engage in malpractices, giving or receiving assistance of any kind directly or indirectly or attempting to do so;
- e) Contacting or communicating or trying to do so with any person, other than the Examination Staff, during the examination time in the Examination Centre;
- f) Threatening any of the officials connected with the conduct of the examination or threatening any of the candidates;
- g) Using or attempting to use any other undesirable method or means in connection with the examination;
- h) Manipulation and fabrication of online documents viz. Admit Card, Score Card, Self- Declaration, etc.;
- i) Forceful entry in /exit from Examination Centre/Hall;
- j) Use or attempted use of any electronic device after entering the Examination Centre;
- k) Affixing/uploading of wrong/morphed photographs/signatures on the Application Form/Admit Card:
- 1) Creating obstacles in smooth and fair conduct of the examination.
- m) Any other malpractices declared as Unfair Means by the NTA.

#### 9.2. Punishment for using unfair means practices

During the course of, before, or after the examination if a candidate indulges in any of the above or similar practices, he/she shall be deemed to have used unfair practices and booked under UNFAIR MEANS (U.F.M.) case.

# 9.3. Cancellation of Result

#### **CHAPTER 10: SHRESHTA (NETS) NTA SCORE**

#### 10.1. SHRESHTA (NETS) NTA Score

NTA Score would be made live on the NTA website: <a href="https://exams.nta.ac.in/SHRESHTA/">https://exams.nta.ac.in/SHRESHTA/</a>, <a href="https://exams.nta.ac.in/SHRESHTA/">https://exams.nta.ac.in/SHRESHTA/</a>, <a href="https://exams.nta.ac.in/SHRESHTA/">https://exams.nta.ac.in/SHRESHTA/</a>

#### 10.2. Re-Evaluation/Re-Checking of Result

There shall be no re-evaluation/re-checking of the result. No correspondence in this regard shall be entertained.

	(	CHAPTER 11:	ADMISSION	
The Admission Policy, as announced by the Competent Authority of the admitting schools shall be followed at the time of admission. The Candidates are advised to satisfy themselves about their Eligibility for Admission.				

#### **CHAPTER 12: MISCELLANEOUS**

#### 12.1. Correspondence with NTA

All the correspondence should preferably be addressed by e-mail. The email query shall be addressed only if it is not anonymous and contains the name, postal address, and contact number of the sender. An email containing vague or general queries and other queries as contained in the Information Bulletin shall not be entertained. Queries shall not be entertained from a person claiming to be representatives, associates, or officiates of the applicant candidate. The following information shall not be revealed by phone or email:

- 13.1.1 Internal documentation/status.
- 13.1.2 The internal decision-making process of NTA. Any claim/counterclaim thereof.
- 13.1.3 Dates and venue of internal meetings or name of the staff/officers dealing with it.
- 13.1.4 Any information which cannot be revealed in the opinion of NTA.

#### 12.2. Weeding Out Rules

The record of SHRESHTA (NETS) - 2024 would be preserved up to **90 days from the date of declaration of result.** 

#### 12.3. Legal Jurisdiction

All disputes pertaining to the conduct of SHRESHTA (NETS) -2024 Examination including Results shall fall within the jurisdiction of Delhi only. The Director (Admin) of the NTA shall be the official by whose designation the NTA may sue or be sued.

#### **Appendix-I: List of Examination Cities**

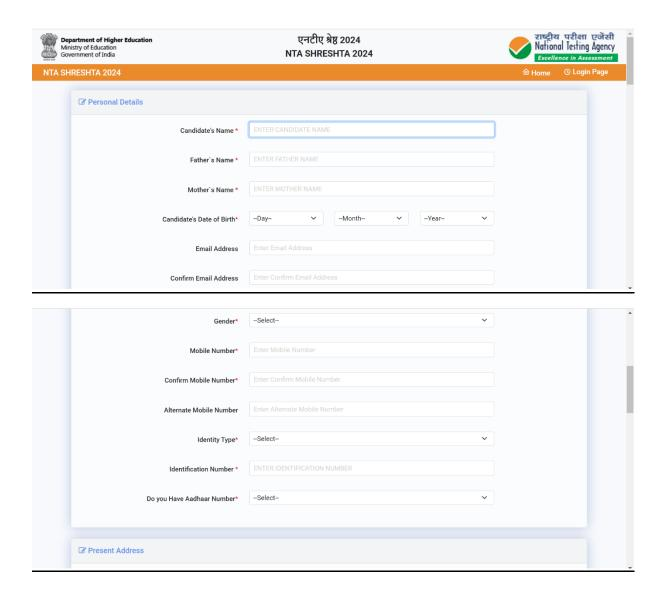
SR. NO.	STATE/UT	CITY
1	ANDAMAN & NICOBAR	PORT BLAIR
2	ANDHRA PRADESH	VISAKHAPATNAM
3	ANDHRA PRADESH	VIJAYAWADA
4	ANDHRA PRADESH	GUNTUR
5	ANDHRA PRADESH	NELLORE
6	ANDHRA PRADESH	KAKINADA
7	ANDHRA PRADESH	ANANTAPUR
8	ANDHRA PRADESH	AMARAVATHI
9	ARUNACHAL PRADESH	ITANAGAR
10	ASSAM	GUWAHATI
11	ASSAM	DIBRIGARH
12	ASSAM	SILCHAR
13	ASSAM	SIVASAGAR
14	ASSAM	GOALPARA
15	ASSAM	SONITPUR
16	BIHAR	PATNA
17	BIHAR	GAYA
18	BIHAR	BHAGALPUR
19	BIHAR	MUZAFFARPUR
20	BIHAR	DARBHANGA
21	BIHAR	PURNIA
22	BIHAR	ARRAH
23	CHANDIGARH	CHANDIGARH
24	CHHATTISGARH	RAIPUR
25	CHHATTISGARH	AMBIKAPUR
26	CHHATTISGARH	JAGDALPUR
27	CHHATTISGARH	BILASPUR
28	CHHATTISGARH	KORBA
29	CHHATTISGARH	RAJNANDGAON
30	DAMAN AND DIU (UT)	DAMAN
31	DELHI	DELHI
32	GOA	PANAJI
33	GUJARAT	AHMEDABAD
34	GUJARAT	SURAT
35	GUJARAT	VADODARA
36	GUJARAT	RAJKOT
37	GUJARAT	BHAVNAGAR
38	GUJARAT	GANDHINAGAR
39	GUJARAT	BHUJ
40	HARYANA	FARIDABAD

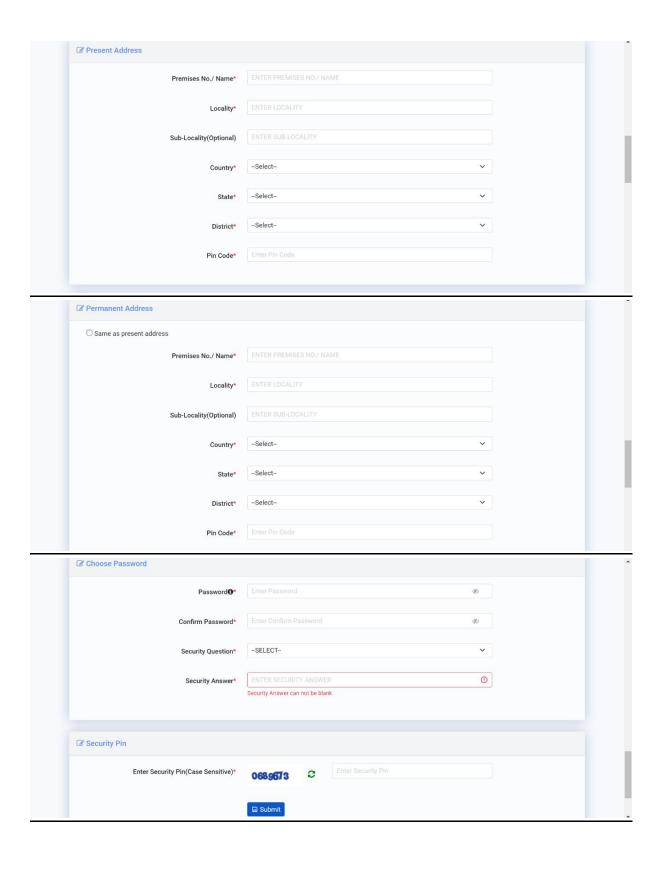
41	HARYANA	GURGAON
42	HARYANA	KARNAL
43	HARYANA	AMBALA
44	HARYANA	HISSAR
45	HIMACHAL PRADESH	MANDI
46	HIMACHAL PRADESH	SHIMLA
47	HIMACHAL PRADESH	SOLAN
48	JAMMU AND KASHMIR	SRINAGAR
49	JAMMU AND KASHMIR	JAMMU
50	JAMMU AND KASHMIR	BARAMULLA
51	JHARKHAND	DHANBAD
52	JHARKHAND	RANCHI
53	JHARKHAND	JAMSHEDPUR
54	JHARKHAND	BOKARO
55	JHARKHAND	DEOGHAR (JHARKHAND)
56	KARNATAKA	BANGALORE
57	KARNATAKA	DHARWAD
58	KARNATAKA	MYSORE
59	KARNATAKA	GULBARGA
60	KARNATAKA	MANGALORE
61	KARNATAKA	BELGAUM
62	KERALA	THIRUVANANTHAPURAM
63	KERALA	ERNAKULAM(KOCHI)
64	KERALA	KOZHIKODE
65	KERALA	PALAKKAD
66	LADAKH	LEH
67	LAKSHWADEEP	KAVARATTI
68	MADHYA PRADESH	INDORE
69	MADHYA PRADESH	BHOPAL
70	MADHYA PRADESH	GWALIOR
71	MADHYA PRADESH	JABALPUR
72	MADHYA PRADESH	RATLAM
73	MADHYA PRADESH	REWA
74	MADHYA PRADESH	MANDSAUR
75	MAHARASHTRA	MUMBAI
76	MAHARASHTRA	PUNE
77	MAHARASHTRA	NAGPUR
78	MAHARASHTRA	RATNAGIRI
79	MAHARASHTRA	NASHIK
80	MAHARASHTRA	AMRAVATI
81	MAHARASHTRA	NANDED
82	MAHARASHTRA	DHULE
83	MAHARASHTRA	KOLHAPUR

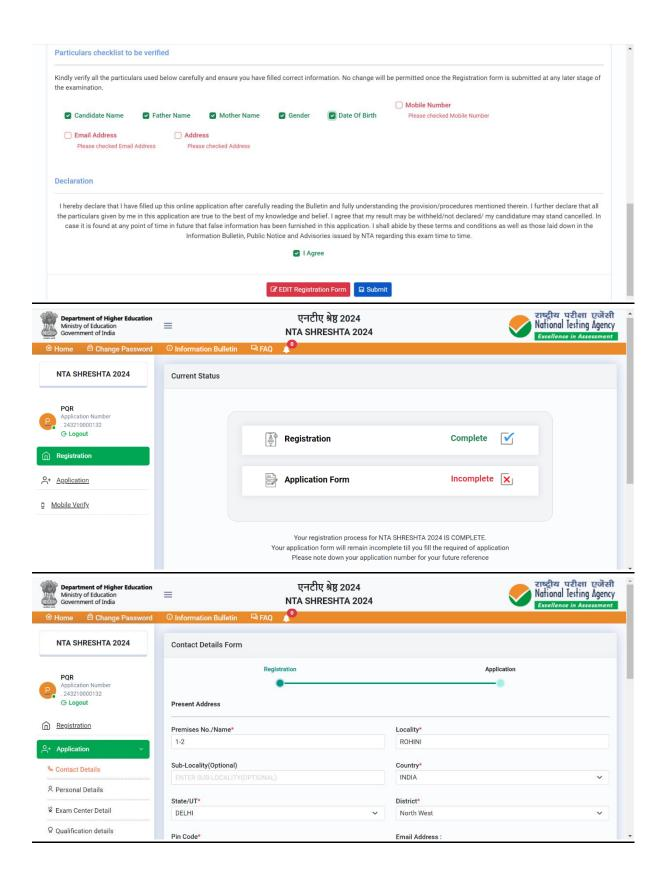
84	MANIPUR	IMPHAL
85	MANIPUR	CHURACHANDPUR
86	MEGHALAYA	SHILLONG
87	MEGHALYA	TURA
88	MIZORAM	AIZAWL
89	NAGALAND	DIMAPUR
90	NAGALAND	KOHIMA
91	ODISHA	BHUBANESWAR
92	ODISHA	ROURKELA
93	ODISHA	BERHAMPUR
94	ODISHA	SAMBALPUR
95	ODISHA	BARIPADA
96	ODISHA	KORAPUT
97	PUDUCHERRY	PUDUCHERRY
98	PUNJAB	LUDHIANA
99	PUNJAB	PATHANKOT
100	PUNJAB	PATIALA
101	PUNJAB	BATHINDA
102	PUNJAB	AMRITSAR
103	PUNJAB	JALANDHAR
104	RAJASTHAN	JAIPUR
105	RAJASTHAN	JODHPUR
106	RAJASTHAN	BIKANER
107	RAJASTHAN	UDAIPUR
108	RAJASTHAN	KOTA
109	SIKKIM	GANGTOK
110	TAMIL NADU	CHENNAI
111	TAMIL NADU	COIMBATORE
112	TAMIL NADU	MADURAI
113	TAMIL NADU	TIRUCHIRAPPALLI
114	TAMIL NADU	VELLORE
115	TAMIL NADU	TIRUNELVELI
116	TAMIL NADU	SALEM
117	TELANGANA	HYDERABAD
118	TELANGANA	MAHABUBNAGAR
119	TELANGANA	NIZAMABAD
120	TELANGANA	KHAMMAM
121	TELANGANA	KARIMNAGAR
122	TRIPURA	AGARTALA
123	UTTAR PRADESH	LUCKNOW
124	UTTAR PRADESH	KANPUR
125	UTTAR PRADESH	AGRA
126	UTTAR PRADESH	MEERUT

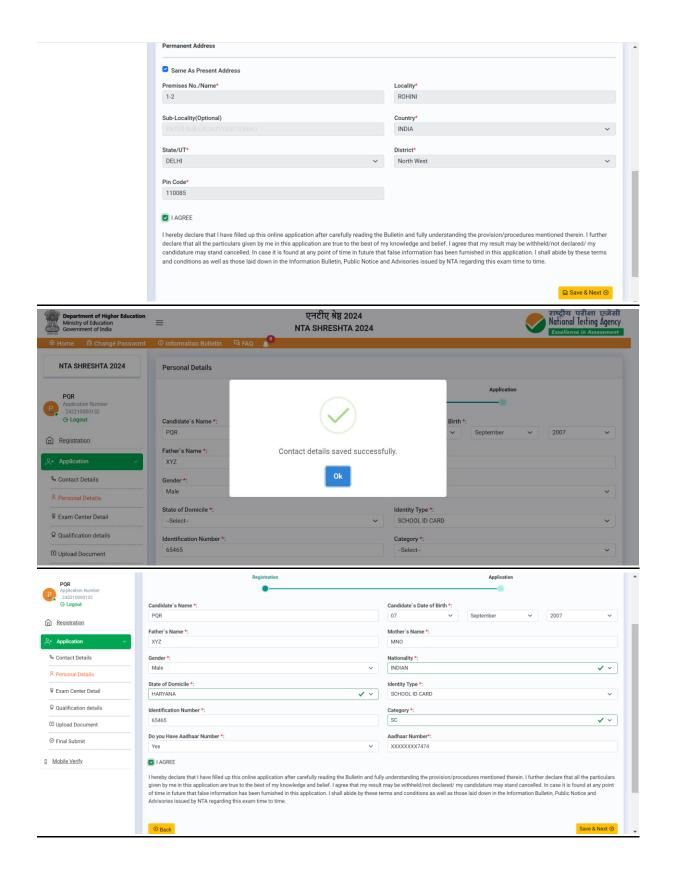
127	UTTAR PRADESH	VARANASI
128	UTTAR PRADESH	AYODHAYA
129	UTTAR PRADESH	BAREILY
130	UTTAR PRADESH	PRAYAGRAJ
131	UTTAR PRADESH	GORAKHPUR
132	UTTAR PRADESH	NOIDA
133	UTTAR PRADESH	HARDOI
134	UTTAR PRADESH	JHANSI
135	UTTARAKHAND	DEHRADUN
136	UTTARAKHAND	PAURI GARHWAL
137	UTTARAKHAND	HALDWANI
138	UTTARAKHAND	NAINITAL
139	WEST BENGAL	KOLKATA
140	WEST BENGAL	BARDHWAN
141	WEST BENGAL	ASANSOL
142	WEST BENGAL	SILIGURI
143	WEST BENGAL	MALDA

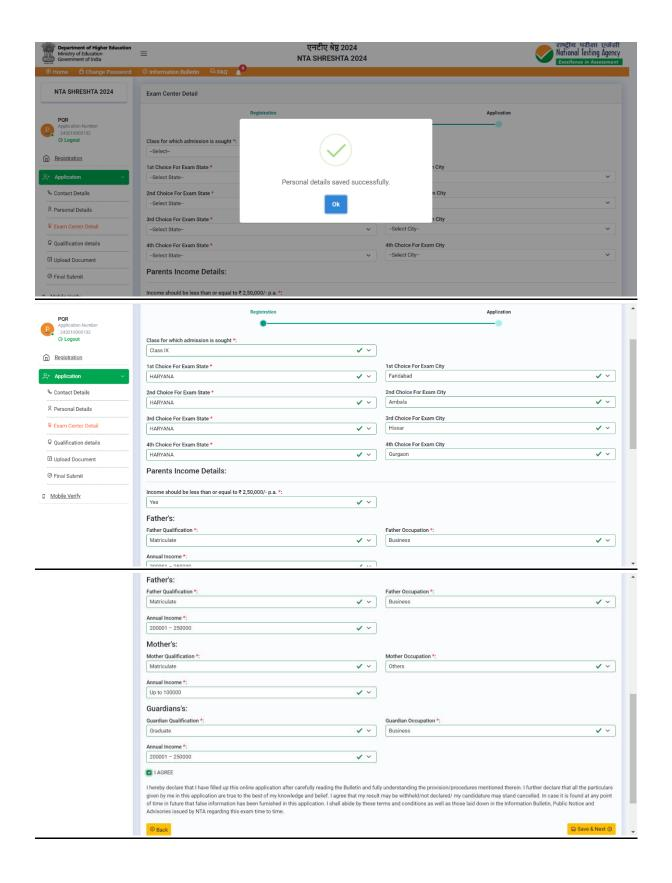
#### **REPLICA OF SHRESHTA 2024 APPLICATION**

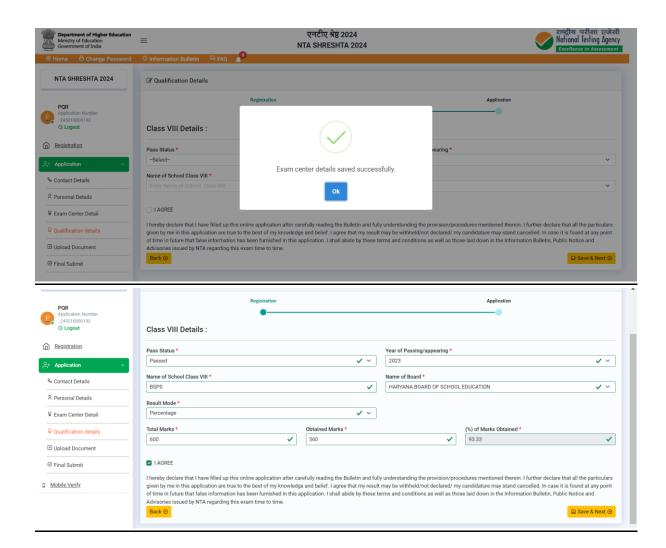


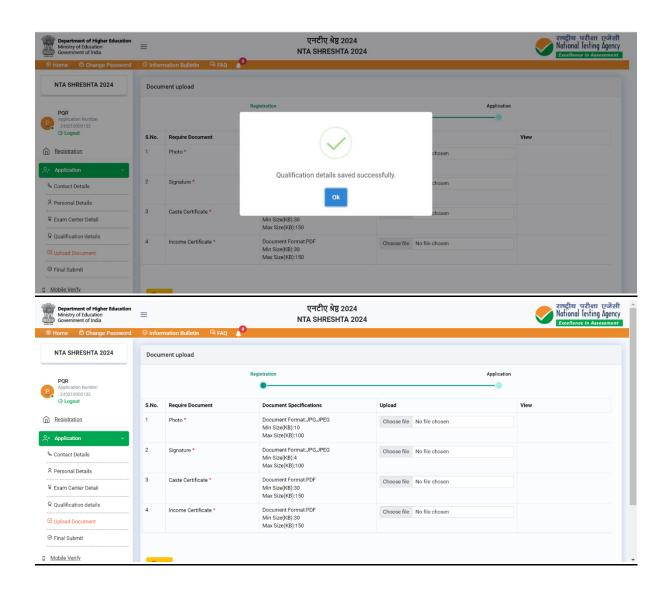














#### NTA SHRESHTA 2024

Confirmation Page



		Excellence in Assessment					
Application Number	240610000126						
		ational Testing Agency (NTA).					
Candidate is requested to retain the printout of Confirmation page for future Reference.							
व्यक्तिगत व्योरा (Personal Details)							
उम्मीदवार का नाम (Candidate's Name)	ABC	उम्मीदवार की जन्मतिथि (Candidate's Date of Birth)	01-05-2007				
पिता/अभिभावक का नाम (Father's/Guardian Name)	XYT	माता/अभिभावक का नाम (Mother's/Guardian Name)	NAN				
लिंग (Gender)	MALE	बर्ग (Category)	SC				
पहचान का प्रकार (Identity Type)	PASSPORT	पहचान संख्या (Identification Number)	APWER00239				
राष्ट्रीयता (Nationality)	INDIA	अधिवास का राज्य (State of Domicile)	DELHI				
क्या आपके पास आधार नंबर है (Do you have Aadhaar Number)	YES	आभार नंबर (Aadhaar Number)	XXXXXXXY9408				
संपर्क व्योरा वर्तमान पता (Contact Detai	ls Present Address)						
परिसर कमांक/नाम (Premises No./Name)	ALOK	क्षेत्र (Locality)	DELHI				
उप-मोहल्ला (Sub-Locality(Optional))	SDFHJDHF	देश (Country)	INDIA				
राज्य/संघ (State/UT)	DELHI	जिला (District)	NEW DELHI				
पिन कोड (Pin Code)	110060	मेल पता (Email Address)	nta007@yopmail.com				
मोबाइल नंबर (Mobile Number)	XXXXXXXX9408	वैकल्पिक मोबाइल नंबर (Alternate Mobile Number (Optional))	NA				
स्थायी पता (Permanent Address)							
परिसर क्रमांक/नाम (Premises No./Name)	ALOK	क्षेत्र (Locality)	DELHI				
उप-मोहल्ला (Sub-Locality(Optional))	SDFHJDHF	देश (Country)	INDIA				
राज्य/संघ (State/UT)	DELHI	जिला (District)	NEW DELHI				
पिन कोड (Pin Code)	110060						
के लिए आवेदन देना (Apply For)							
जिस कक्षा के लिए प्रवेश चाहा गया है (Class for which admission is sought) CLASS IX							
माता-पिता की आय का विवरण (Parents Income Details):-							
आय र 2,50,000/- प्रति वर्ष से कम या इसके बराबर होनी चाहिए। (Income should be less than or equal to र 2,50,000/- p.a.) YES							
पिता का विवरण (Father's Details):-	tern megri	rate and the control of the control					
योग्यता (Qualification)	ILLITERATE	व्यवसाय (Occupation)	ARCHITECTURE				
वार्षिक आय (Annual Income)	200001 - 250000	The Contract of					
पिता का विवरण (Mother's Details):-							
योग्यता (Qualification)							
ii tai (Qualitation)	OTHERS	ञ्चवसाय (Occupation)	OTHERS				
वार्षिक आय (Annual Income)	OTHERS UP TO 100000	ञ्यवसाय (Occupation)	OTHERS				
वार्षिक आय (Annual Income) पिता का विवरण (Guardians's Details):-	UP TO 100000	ञ्यवसाय (Occupation)	OTHERS				
पिता का विवरण (Guardians's Details):-							
पिता का विवरण (Guardians's Details):- योग्यता (Qualification)	UP TO 100000	व्यवसाय (Occupation) व्यवसाय (Occupation)	OTHERS BUSINESS				
पिता का विवरण (Guardians's Details):- योग्यता (Qualification) वार्षिक आय (Annual Income)	UP TO 100000 GRADUATE 100001 – 200000						
पिता का विवरण (Guardians's Details):- योग्यता (Qualification) वार्षिक आय (Annual Income) परीक्षा केंद्र और विवरण (EXAM CENTE	UP TO 100000  GRADUATE  100001 – 200000  CR AND DETAILS)	ञ्यवसाय (Occupation)					
पिता का विवरण (Guardians's Details):- योग्यता (Qualification) वार्षिक आय (Annual Income) परीक्षा केंद्र और विवरण (EXAM CENTE परीक्षा राज्य / जहर-पहली पसंद (Exam State/C	GRADUATE 100001 - 200000 CR AND DETAILS) ity-1st Choice)	ञ्यवसाय (Occupation)  DELHI - DELHI/NEW DELHI					
पिता का विवरण (Guardians's Details):- योग्यता (Qualification) वार्षिक आय (Annual Income) परीक्षा केंद्र और विवरण (EXAM CENTE परीक्षा राज्य / ज्ञहर-पहली पसंद (Exam State/C परीक्षा राज्य / ज्ञहर-दूसरी पसंद (Exam State/C	GRADUATE 100001 - 200000  IR AND DETAILS) ity-1st Choice) ity-2nd Choice)	ञ्चवसाय (Occupation)  DELHI - DELHI/NEW DELHI ASSAM - GUWAHATI					
पिता का विवरण (Guardians's Details):- योग्यता (Qualification) वार्षिक आय (Annual Income) परीक्षा केंद्र और विवरण (EXAM CENTE परीक्षा राज्य / ज्ञहर-पहली पसंव (Exam State/C परीक्षा राज्य / ज्ञहर-दूसरी पसंव (Exam State/C परीक्षा राज्य / ज्ञहर-तीसरी पसंव (Exam State/C	GRADUATE 100001 - 200000 GRAND DETAILS) ity-1st Choice) ity-2nd Choice)	ञ्चवसाय (Occupation)  DELHI - DELHI/NEW DELHI ASSAM - GUWAHATI GOA - PANAJI/MADGAON/MARGAO					
पिता का विवरण (Guardians's Details):- योग्यता (Qualification) वार्षिक आय (Annual Income) परीक्षा केंद्र और विवरण (EXAM CENTE परीक्षा राज्य / ज्ञहर-पहली पसंव (Exam State/C परीक्षा राज्य / ज्ञहर-वृसरी पसंव (Exam State/C परीक्षा राज्य / ज्ञहर-वीसरी पसंव (Exam State/C परीक्षा राज्य / ज्ञहर-वीसरी पसंव (Exam State/C	UP TO 100000  GRADUATE 100001 – 200000  GRAND DETAILS) ity-1st Choice) ity-2nd Choice) City-3rd Choice) ity-4th Choice)	ञ्चवसाय (Occupation)  DELHI - DELHI/NEW DELHI ASSAM - GUWAHATI					
पिता का विवरण (Guardians's Details):- योग्यता (Qualification) वार्षिक आय (Annual Income) परीक्षा केंद्र और विवरण (EXAM CENTE परीक्षा राज्य / ज्ञहर-पहली पसंव (Exam State/C परीक्षा राज्य / ज्ञहर-दूसरी पसंव (Exam State/C परीक्षा राज्य / ज्ञहर-तीसरी पसंव (Exam State/C	UP TO 100000  GRADUATE 100001 – 200000  GRAND DETAILS) ity-1st Choice) ity-2nd Choice) City-3rd Choice) ity-4th Choice)	व्यवसाय (Occupation)  DELHI - DELHI/NEW DELHI ASSAM - GUWAHATI GOA - PANAJI/MADGAON/MARGAO UTTAR PRADESH - AGRA  उत्तीर्ण/प्रकट होने का वर्ष(Year of					
पिता का विवरण (Guardians's Details):- योग्यता (Qualification) वार्षिक आय (Annual Income) परीक्षा केंद्र और विवरण (EXAM CENTE परीक्षा राज्य / ज्ञहर-पहली पसंव (Exam State/C परीक्षा राज्य / ज्ञहर-दूसरी पसंव (Exam State/C परीक्षा राज्य / ज्ञहर-वीसरी पसंव (Exam State/C	UP TO 100000  GRADUATE  100001 – 200000  GRAND DETAILS)  ity-1st Choice)  ity-2nd Choice)  ity-3rd Choice)  ity-4th Choice)	ठ्यवसाय (Occupation)  DELHI - DELHI/NEW DELHI ASSAM - GUWAHATI GOA - PANAJI/MADGAON/MARGAO UTTAR PRADESH - AGRA	BUSINESS				
पिता का विवरण (Guardians's Details):- योग्यता (Qualification) वार्षिक आय (Annual Income) परीक्षा केंद्र और विवरण (EXAM CENTE परीक्षा राज्य / ज्ञहर-पहली पसंव (Exam State/C परीक्षा राज्य / ज्ञहर-वीसरी पसंव (Exam State/C परीक्षा राज्य / ज्ञहर-वीसी पसंव (Exam State/C परीक्षा राज्य / ज्ञहर-वीभी पसंव (Exam State/C योग्यता विवरण (Qualification Details) पास की स्थित (Pass Status) पाठजाला का नाम (Name of School) Class VIII	UP TO 100000  GRADUATE 100001 – 200000  ER AND DETAILS) ity-1st Choice) ity-2nd Choice) ity-3rd Choice) ity-4th Choice)  PASSED  LBS	ठ्यवसाय (Occupation)  DELHI - DELHI/NEW DELHI ASSAM - GUWAHATI GOA - PANAJI/MADGAON/MARGAO UTTAR PRADESH - AGRA  उत्तीर्ण/प्रकट होने का वर्ष(Year of Passing/appearing) बोर्ड का नाम (Name of Board)	2018  GUJARAT SECONDARY & HIGHER SECONDARY EDUCATION BOARD				
पिता का विवरण (Guardians's Details):- योग्यता (Qualification) वार्षिक आय (Annual Income) परीक्षा केंद्र और विवरण (EXAM CENT) परीक्षा राज्य / ज्ञहर-पहली पसंद (Exam State/Ci परीक्षा राज्य / ज्ञहर-दूसरी पसंद (Exam State/Ci परीक्षा राज्य / ज्ञहर-दूसरी पसंद (Exam State/Ci परीक्षा राज्य / ज्ञहर-वीसरी पसंद (Exam State/Ci परीक्षा राज्य / ज्ञहर-वीभी पसंद (Exam State/Ci योग्यता विवरण (Qualification Details) पास की स्थित (Pass Status)	UP TO 100000  GRADUATE 100001 – 200000  GRAND DETAILS) ity-1st Choice) ity-2nd Choice) ity-3rd Choice) ity-4th Choice)	ठ्यवसाय (Occupation)  DELHI - DELHI/NEW DELHI ASSAM - GUWAHATI GOA - PANAJI/MADGAON/MARGAO UTTAR PRADESH - AGRA  उत्तीर्ण/प्रकट होने का वर्ष(Year of Passing/appearing)	2018 GUJARAT SECONDARY & HIGHER SECONDARY				

S.NO.	DOCUMENT	VIEW
1	рното	
2	SIGNATURE	Chifu
3	CASTE CERTIFICATE	View
4	INCOME CERTIFICATE	View

#### घोषणा (Declaration)

I declare that information furnished by me in the application form is true in all respect and nothing is concealed. In case any entry or information is found to be false, this shall entail automatic cancellation of my admission besides rendering me liable to such actions as deemed fit by the University. I hereby undertake that I have carefully gone through the eligibility conditions prescribed in the prospectus for the programme. I am applying after satisfying that I meet the eligibility conditions. If at any stage it is found that I do not fullfill the minimum prescribed criteria, my admission, if granted, shall stand cancelled and I shall have no right to admission whatsoever.

IP Address: 14.139.49.130 Date of Downloading: 12-03-2024 12:08:50 PM

Domain name : examsaudit.ntaonline.in